



CHOOSE THE PROGRAM THAT'S RIGHT FOR YOU:



CERTIFIED REBUILD

The entire machine



CERTIFIED HYDRAULIC REBUILD

An excavator's hydraulic system



CERTIFIED POWER TRAIN REBUILD

Everything from the machine's radiator to the wheels or sprockets



CERTIFIED ENGINE REBUILD

Marine propulsion, generator sets, pumps, locomotives and other power applications



CERTIFIED MACHINE COMPONENT REBUILD

Engines, transmissions, torque converters, axle assemblies or final drives





Replace parts such as wiring harnesses, sensors, gauges, etc.





New parts warranty on parts replaced



VALUE BEYOND THE REBUILD

THE REBUILD PROCESS EXTENDS BEYOND A PIECE OF REBUILT EQUIPMENT. THE VALUE OF YOUR EQUIPMENT INCREASES WITH WARRANTIES AND COVERAGE FROM CATERPILLAR—AND THE SUPPORT OF THE LARGEST DEALER AND PARTS DISTRIBUTION NETWORK IN THE WORLD.

CERTIFIED REBUILD

NEW PARTS WARRANTY ON ALL REPLACED PARTS AND YOUR CHOICE OF EXTENDED POWER TRAIN COVERAGE:

1 year or 6,000 service hours

- 2 years or 10,000 service hours
- 3 years or 5,000 service hours (Mining machine power trains only)

CERTIFIED POWER TRAIN

YOUR CHOICE OF EXTENDED POWER TRAIN COVERAGE:

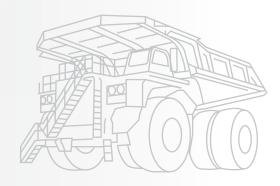
1 year or 6,000 service hours

- 2 years or 10,000 service hours (Coverage varies by country)
- 3 years or 5,000 service hours (Mining machine power trains only)



GET THE MOST VALUE OUT OF YOUR MACHINE

With a Cat Certified Rebuild, you can recover all the performance and productivity of your original machine while benefiting from the latest engineering updates.

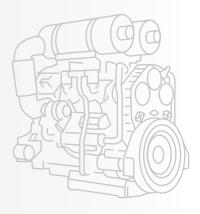


CERTIFIED ENGINE REBUILD

REBUILD YOUR ENGINE AND RECOVER PERFORMANCE

When you invest in Cat equipment, you're investing in durability, dependability and performance.

And when you rebuild your Cat engine, you're maximizing that investment.




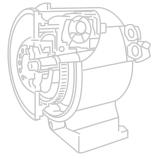


CERTIFIED MACHINE COMPONENT REBUILD

RESTORE THE LIFE OF YOUR COMPONENTS

Getting the most out of your machine means getting the most out of your power train. A component rebuild will restore your engine, transmission, torque converter, axle assemblies or final drives to like-new performance.

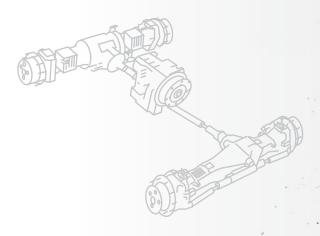




CERTIFIED POWER TRAIN REBUILD

RENEW THE PERFORMANCE AND PRODUCTIVITY OF YOUR POWER TRAIN

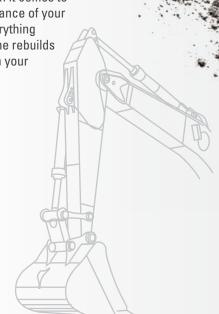
The heart of any piece of equipment is the power train. A rebuilt power train can improve performance, increase machine availability and greatly extend the productive life of your equipment.



CERTIFIED HYDRAULIC REBUILD

GET THE BENEFITS OF A FOCUSED REBUILD PROGRAM

You have options when it comes to renewing the performance of your equipment fleet—everything from complete machine rebuilds to rebuilds focused on your hydraulic systems.



CAT CERTIFIED REBUILD/ CERTIFIED POWER TRAIN PROGRAMS







ARTICULATED TRUCKS

725,730, 735, 740, 740B

COMPACTORS

836, 815B/F, 816B/F, 825G, 826C/G/H, 836G/H/K

ENGINES

3116, 3306, 3406A/B/C, 3408A/B/C/E, 3412A/C, 3456, 3508A/B, 3512A/B/C, 3516A/B, 3606, 3608, 3612, 3616, 3618, 3126B, C7, C9, C10, C11, C12, C13, C15, C18, C27, C32

G3304, G3306, G3406, G3408, G3412, G3508, G3512, G3516A/B/C, G3520C, G3606A/B, G3608, G3612, G3616, PM3516





HYDRAULIC EXCAVATORS

320A/B/C/D/N/S, 322A/B, 325, 330A/B/C/D, 350, 375, 5080, 5130A/B, 5230, 245B/D, 312C, 318C, 319C/D, 323D, 324D, 325A/B/C/D, 328D, 329D, 332C, 336D/E, 336E, 345B/C/D, 349D/E, 365B/C, 374D/F, 375, 385B/C, 390D, 5110B, 568FM, M315A/C/D, M316C/D, M320, M322C/D, M325C/D

INTEGRATED TOOLCARRIERS

IT28B/F/G/H, IT62G/H

UNDERGROUND MINING LOADERS

R1300G, R1600A/G/H, R1700G, R2900A/G/H, R3000H







MOTOR GRADERS

120G/H/K, 12G/H/M, 130G, 135H, 140G/H/K/M, 143H, 14H/M, 160H/K/M, 163H, 16G/H/M, 24H/M

OFF-HIGHWAY TRUCKS

769C/D, 770, 771C/D, 772, 773B/D/E/F/G, 775B/D/E/F, 776B/D, 777A/B/C/D/E/F/G, 785A/B/C/D, 789A/B/C/D/D XQ, 793A/B/C/C XQ/D/F, 797A/B/F

WELL STIMULATION PUMP TRAILERS

SPF343, SPF343C

TRACK-TYPE LOADERS

953A/B/C/D, 963, 973, 933C, 939C, 953B, 963B/C/D, 973C/D, 977L







TRACK SKIDDERS

527

TRACK-TYPE TRACTORS

D10N/R/T/T2, D11N/R/T, D5B/G/H/K/M/N, D6H/K/M/N/R/T, D7E, D7G/H/R, D8L/N/R/T, D9L/N/R/T

TRACK-TYPE TRACTOR PIPELAYERS

578, 589, 561D, 572R



UNDERGROUND MINING TRUCKS

AD30, AD45A/B, AD55A/B, AD60, AE40, R1300, R1600



WHEEL EXCAVATORS

M316D, M318A/C/D, M322C, M325D



WHEEL LOADERS

994, 914G, 924G/H, 928F/G/H, 930A/G/H/K, 936F, 938F/G/H/K, 950B/E/F/G/H/K, 960F, 962G/H, 966D/E/F/G/H/K, 970F, 972G/H/K, 980C/F/G/H/K/M, 988B/F/G/H/K, 990A/H/K, 992C/D/G/K, 993K, 994D/F/H, 996H



WHEEL TRACTOR SCRAPERS

613C, 615C, 621E/F/G, 623E/F/G/H, 627E/F/G, 631E/G, 633D/E, 637D/E/G, 651E, 657E, 657G



WHEEL DOZERS

814A/B/F/G, 815, 844, 824C/G/H, 826G, 834B/G/H/K, 844H, 854G/K



WHEEL SKIDDERS

515, 525, 545, 518C, 525B/C, 535B/C, 545C/D, 621G, 637G

> Please contact your Cat dealer for coverage details





