





Engine			Weights		
Gross Power (ISO 14396)	17.9 kW	24.3 hp	Operating Weight with Canopy	1610 kg	3,550 lb
Net Power	13.2 kW	17.7 hp	Operating Weight with Cab	1720 kg	3,792 lb
			Operating Weight with Canopy	1735 kg	3,825 lb
			and Extending Undercarriage		

Operating Weight with Cab

and Extending Undercarriage

1845 kg

4,068 lb

High performance in a compact design for greater versatility and controllability.




#### Contents

Performance	
Versatility	
Productive Comfort	
Engine and Serviceability	
Specifications	1 (
Standard Equipment	12
Optional Equipment	1



The Cat  $^{\otimes}$  301.7D gives you a blend of power, control and stability to make your working day easier and more productive.

# **Performance** Powerful digging combined with smooth control.





#### **Dig Force**

The new 301.7D boasts high bucket and stick forces making it an impressive and productive excavator.

The choice of two stick lengths allows the customer to configure his machine to deliver even higher stick forces or reach.

#### Stability

An extending undercarriage and fold out dozer blade allow the machine to be configured for optimum performance. Blade extensions are retained with the dozer making them easy to use and ensuring that they are not lost.





#### **Dozer Float**

Ground levelling and finishing applications are fast and easy with the dozer float function engaged making site clean-up much more efficient.

#### **Long Dozer Option**

The optional longer dozer blade enables improved 'dig to blade' characteristics to give easier on site clean up.

#### **100% Pilot Controls**

Delivers excellent machine control and lifetime 'as new' performance eliminating the need for linkage and cable maintenance, lowering owning and operating costs and resulting in less downtime.

# **Versatility** Flexibility built in for a variety of jobs.



#### **High Flexibility**

Compact in size and with a transport weight under 2000 kg (4,500 lb), the 301.7D can be transported easily using a conventional trailer and pick up truck or transit van.

The sturdy hoisting eyelets on the cab roof enable the easy and rapid relocation of the machine between sites.

#### **Automatic Swing Lock**

Safe transportation of the machine is aided by the Cat automatic swing lock which locks the machines upper body in place when the control console is raised or the engine is stopped.

#### **Work Tools**


A range of work tools are available including buckets, hammer and auger to take advantage of the machines versatility. All these tools are matched to the machine to optimize performance and deliver excellent value through productivity and long life.

#### **Auxiliary Hydraulics as Standard Fit**

Machine is 'ready to work'. Hammer and two way lines complete with quick disconnect fittings as standard. Connections are located close to the tool to reduce hose lengths and any potential damage. Additional line options are available to further increase machine versatility. Stick and bucket cylinder hoses are protected by routing them through the boom.

#### **Auxiliary Flow Control**

Machines configured with proportional auxiliary hydraulics, include the ability to adjust the flow for even greater tool control. Especially useful with tools such as angling ditching buckets.





# **Productive Comfort**

# Large operator environment and ergonomic control layout.



#### **Cab Comfort**

The Cat 301.7D gives the operator a large comfortable space in which to work. The ergonomic control layout, travel pedals and adjustable wrist resets are engineered to minimize operator fatigue and increase productivity.

The layout is designed for easy cleaning, minimizing downtime between jobs.

There is a choice of cab with heater or canopy available. The canopy offering two sided access for even greater on site versatility.



#### **Split Front Window**

The lower front window section slides into the upper section frame.

Both sections are then raised and stored in the roof using a gas assisted mechanism.

This allows the operator to position in front window to suit their visibility and ventilation requirements with easy storage.

### **Engine and Serviceability** Superior power with easy access and minimal maintenance requirements keep you working.



#### **Customer Support – Unmatched Support Makes the Difference**

Your Cat dealer is ready to assist you with your purchase decision and everything after.

- Financing packages are flexible to meet your needs
- Unmatched parts availability keeps you working
- Make comparisons of machines, with estimates of component life, preventative maintenance and cost of production
- For more information on Cat products, dealer services and industry solutions, visit www.cat.com

#### **Powerful Engine**

The Cat 301.7D is fitted with a 17.9 kW (24.3 hp) gross power engine that is installed at a much lower rated 13.2 kW (17.7 hp). This is designed to reduce engine wear, give cooler running temperatures, with longer life and lower owner and operating costs.

#### **Excellent Service Access**

Daily checks and regular service points including fuel and hydraulic oil fill are easily reached via the large steel rear door. The main hydraulic valve and lines are also easily reached through a removable floor plate and side panels.

The machine has durable steel body panels all around, offering good resistance to impact damage and helping to maintain the machine's appearance and value.



### **301.7D Mini Hydraulic Excavator Specifications**

Engine		
Engine Model	Yanmar 3T	INV76
Rated Net Power @ 2,200 rpm (ISO 9249)	13.2 kW	17.7 hp
Gross Power (ISO 14396)	17.9 kW	24.3 hp
Displacement	1116 cm <sup>3</sup>	40 in <sup>3</sup>
Weights		
Operating Weight with Canopy	1610 kg	3,550 lb
Operating Weight with Cab	1720 kg	3,792 lb
Operating Weight with Canopy and Extending Undercarriage	1735 kg	3,825 lb
Operating Weight with Cab and Extending Undercarriage	1845 kg	4,068 lb
Travel System		
Travel Speed	2.8 km/h/ 5.6 km/h	1.74 mph/ 3.48 mph
Gradeability	30°/58%	
Service Refill Capacities		
Fuel Tank Capacity	24 L	6.3 gal
Hydraulic Tank Capacity	21 L	5.5 gal
<b>Operating Specifications</b>		
Stick Length – Standard	980 mm	39.6 in
Stick Length – Long	1180 mm	46 in
Machine Overhang	495 mm	19.5 in

Blade		
Width	990 mm	39 in
Height	230 mm	9 in
Dig Depth – Standard Blade	317 mm	12.5 in
Lift Height – Standard Blade	197 mm	8 in

#### Hydraulic System

Pump Flow @ 2,200 rpm	6.4 L/min	1.7 gal/min
Operating Pressure – Equipment	200 bar	2,900 psi
Operating Pressure – Travel	200 bar	2,900 psi
Operating Pressure – Swing	125 bar	1,813 psi
Auxiliary Circuits		
Primary	30 L/min	8 gal/min
	at 170 bar	at 2,465 psi
Secondary	17 L/min	4.5 gal/min
	at 200 bar	at 2,900 psi
Maximum Bucket Force	18.8 kN	4,226 lbf
Maximum Stick Force - Standard Stick	11.2 kN	2,518 lbf
Maximum Stick Force – Long Stick	9.8 kN	2,203 lbf

#### Lift Capacity at Ground Level

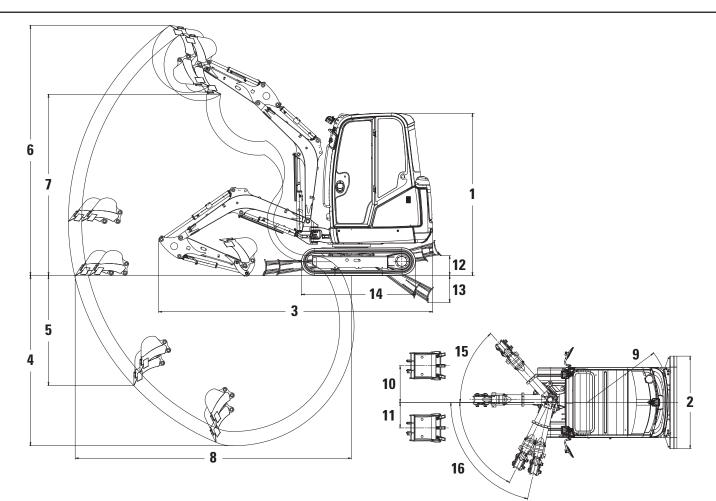
		2 m (6'7") 2.5 m (8'2")			3 m (9'10")				Maximum							
Lift Point Radius	Fre	ont	Si	de	Fre	ont	Si	de	Fre	ont	Si	de	Fro	ont	Si	de
	kg	lb	kg	lb	kg	lb	kg	lb	kg	lb	kg	lb	kg	lb	kg	lb
Long Stick/ Fixed Undercarriage	835*	1,840*	580	1,279	605*	1,334*	400	882	470*	1,036*	325	717	440*	970*	300	661

\*The above loads are in compliance with hydraulic excavator lift capacity rating standard ISO 10567:2007 and they do not exceed 87% of hydraulic lifting capacity or 75% of tipping capacity. The excavator bucket weight is not included on this chart.

### **301.7D Mini Hydraulic Excavator Specifications**

#### Dimensions

All dimensions are approximate.



	Standard	Long Stick			
1 Height	2290 mm	7'5"	2290 mm	7'5"	
2 Width	990 mm	3'3"	990 mm	3'3"	
Undercarriage Width (Retracted)	990 mm	3'3"	990 mm	3'3"	
Undercarriage Width (Extended)	1300 mm	4'3"	1300 mm	4'3"	
<b>3</b> Transport Length (arm lowered)	3855 mm	12'8"	3855 mm	12'8"	
4 Maximum Digging Depth	2200 mm	7'3"	2400 mm	7'11"	
<b>5</b> Maximum Vertical Dig Depth	1430 mm	4'8"	1620 mm	5'4"	
6 Maximum Dig Height	3485 mm	11'5"	3595 mm	11'9"	
7 Maximum Dump Height	2500 mm	8'3"	2610 mm	8'7"	
8 Maximum Reach at Ground Level	3700 mm	12'2"	3895 mm	12'9"	
9 Tail Swing Radius	1170 mm	3'10"	1170 mm	3'10"	
<b>10</b> Maximum Boom Offset (RH)	520 mm	1'8"	520 mm	1'8"	
11 Maximum Boom Offset (LH)	360 mm	1'2"	360 mm	1'2"	
12 Maximum Dozer Lift Height	200 mm	8"	200 mm	8"	
13 Maximum Dozer Dig Depth	320 mm	1'0"	320 mm	1'0"	
14 Length of Undercarriage (Fixed)	1445 mm	4'9"	1445 mm	4'9"	
14 Length of Undercarriage (Extending)	1600 mm	5'3"	1600 mm	5'3"	
15 Boom Swing Angle (RH)	48	0	48	o	
<b>16</b> Boom Swing Angle (LH)	77°/6	77°/64°			

#### **Standard Equipment**

Standard equipment may vary. Consult your Cat dealer for details.

- 230 mm (9 in) rubber track
- Automatic swing park brake
- Auxiliary quick disconnect couplers
- Canopy ROPS and TOPS protection
- Dozer float

- Fixed undercarriage
- Hammer/two way auxiliary hydraulic lines
- Hydraulic oil cooler
- Maintenance free battery
- Retractable seat belt

- Standard length dozer blade
- Suspension seat, vinyl covered
- Travel pedals
- Working light mounted to boom

### **301.7D Optional Equipment**

#### **Optional Equipment**

Optional equipment may vary. Consult your Cat dealer for details.

- Additional hydraulic circuit diverted from bucket cylinder
- Auto engine idle
- Boom stick or dozer blade check valve
- Cab, radio ready ROPS and TOPS protection
- Cab top guard to ISO 10262 (Level 1)
- Cab/canopy lights
- Extending undercarriage
- Joystick mounted proportional auxiliary control with flow control
- Long dozer blade
- Long stick

- Mirror pack
- Removable swing stop
- Second auxiliary lines
- Suspension seat, fabric covered

### Notes

For more complete information on Cat products, dealer services, and industry solutions, visit us on the web at **www.cat.com** 

© 2016 Caterpillar All rights reserved

Materials and specifications are subject to change without notice. Featured machines in photos may include additional equipment. See your Cat dealer for available options.

CAT, CATERPILLAR, SAFETY.CAT.COM, their respective logos, "Caterpillar Yellow" and the "Power Edge" trade dress, as well as corporate and product identity used herein, are trademarks of Caterpillar and may not be used without permission.

AEHQ6853-03 (04-2016) Replaces AEHQ6853-02

