

# **NEXT GENERATION EXCAVATORS**

Cat® next generation excavators offer you more choices than ever for your business.

- + MORE MODEL OPTIONS
- + MORE STANDARD TECHNOLOGIES
- + MORE PRICE POINTS

Ready to help you make your business stronger, Cat next generation excavators give you ways to get the most work done at the lowest cost – so you put more money in your pocket.



# CAT 330 GC RELIABLE. COMFORTABLE. PRODUCTIVE.

The Cat **330 GC** Hydraulic Excavator offers you the ideal balance of dependable performance, operator productivity features, and reduced costs. The Cat 330 GC is a smart choice for operations where high reliability and low-cost-per-hour performance are priorities.



# REDUCE FUEL CONSUMPTION UP TO 12%'

The precise combination of larger hydraulic pumps, an electronic main control valve, and electronically controlled cooling fans delivers top performance while burning less fuel.

# WORK SMART. SAVE MONEY.

The Cat 330 GC is equipped with two modes to help manage fuel consumption for your specific applications — Power mode and Smart mode.

Power mode delivers maximum productivity in high demand applications like truck loading and trenching.

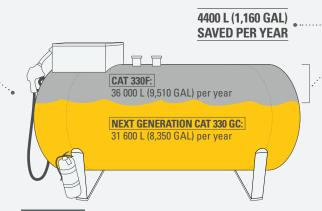
Smart mode automatically matches engine speed and hydraulic power to demand for the highest fuel efficiency in any application.

Operators can set and store their power mode preference using operator ID. Owners can lock in the mode they want their operators to use to help manage fuel consumption.

# FUEL SAVINGS ADD UP.

The next generation Cat® 330 GC uses up to 12% less fuel than the 330F.

# THE NEXT GENERATION CAT 330 GC USES 4400 L (1,160 GAL) LESS FUEL PER YEAR COMPARED TO THE CAT 330F.



### SCENARIO:

Based on 2,000 labor hours per year.

330F (AVERAGE): 18 L (4.8 GAL) PER HOUR × 2,000 HOURS/YEAR = 36 000 L (9,510 GAL) PER YEAR. NEXT GENERATION 330 GC: 15.8 L (4.2 GAL) PER HOUR × 2,000 HOURS/YEAR = 31 600 L (8,350 GAL) PER YEAR; 36 000 L (9,510 GAL) PER YEAR = 31 600 L (8,350 GAL) PER YEAR = 4400 L (1,160 GAL) PER YEAR.

<sup>&</sup>lt;sup>1</sup> Compared to 330F.

# **CAB TAKES**

# THE HARD OUT OF WORK

Sites where excavators typically work are rugged and challenging. That's why it's important that the 330 GC cab protects the operator as much as possible from the fatigue, stresses, sounds, and temperatures of the job.



# CAB HELPS KEEP YOU SAFE

The ISO-certified rollover protective structure (ROPS) cab is sound suppressed and sealed. The windows and lower front, right, and rear profile of the machine give outstanding visibility to the work area without the strain of constantly leaning forward.

# **ALL-AROUND VISIBILITY**

Large windows at the front, sides, and rear give excellent visibility in all directions from the operator seat. The ROPS structure uses narrow front cab pillars to allow a wider field of view to the front. Plus, with the standard rearview and right-side cameras, operators will always be aware of what's surrounding the excavator.

# EASY ACCESS, CONNECTIVITY, AND STORAGE

Several built-in convenience features make work more comfortable for operators:

- + Bluetooth® integrated radio
- + USB ports for charging and phone connectivity
- + 12V DC outlets and AUX port
- Storage in rear, overhead, and console compartments
- + Cup and bottle holders



# **CUSTOMIZABLE JOYSTICKS**


Joystick function can be customized through the monitor. Joystick pattern as well as response speed can be set to match operator preferences.

All preferences are saved with the operator ID and restored at log in.



# **TOUCHSCREEN MONITOR**

Most machine settings can be controlled through the high-resolution 203 mm/8-inch touchscreen monitor. It offers 42 languages and is easy to reach from the seat – no twisting or turning to reach switches. A handy jog dial control and shortcut keys are also ergonomically positioned on the right console.






# **SEAT AND CONSOLE**

Efficiency of movement is critical to keeping operators productive and alert all shift long. The 330 GC seat is designed for easy operation and comfort. The standard seat is wide and adjustable so operators of any size can work comfortably.



# **KEYLESS PUSH START**

The 330 GC uses a keyless push-button engine start. This adds security for the machine by using operator ID codes to limit and track machine access. Codes can be entered manually or via an optional Bluetooth key fob.



With synchronized and extended maintenance intervals, you get more done at a lower cost compared to the 330F. Consolidated filter locations make service faster. Hydraulic, air, and fuel tank filters have increased capacity and longer life. Access to the operation and maintenance manual is easy through the in-cab monitor.

## **KEY MAINTENANCE COST REDUCTIONS INCLUDE:**

- + Improved hydraulic filter with higher dirt holding capacity.
- + Oil and fuel filters with extended maintenance intervals.
- Advanced Cat air filter with double the dust holding capacity of the previous filter.
- High-efficiency electric cooling fans only run when needed and reverse to keep cores free from debris.
   Choose between manual and auto reverse fan settings.

## **SERVICE REMINDERS MADE EASY**


Boost productivity with proactive service reminders. Our new integrated vehicle health management system alerts the operator with step-by-step service guidance, along with parts needed, so you don't experience any unnecessary downtime.

# REDUCED CHANCE OF LEAKS AND DAMAGE WITH FEWER CONNECTIONS AND LESS HOSE. THE NEXT GENERATION CAT 330 GC EXCAVATOR HAS 48 M (158 FT) LESS HYDRAULIC HOSE THAN THE CAT 330F SO FEWER HYDRAULIC CONNECTIONS THAN THE CAT 330F

# SAFETY FEATURES

LOOK OUT FOR YOUR PEOPLE AND YOUR EQUIPMENT

Keep your people and your equipment safe with upper platform access, a ground-level engine oil dipstick, and secure start system on the Cat 330 Excavator.





# UPPER PLATFORM ACCESS

Access the upper platform from the entry point on the right side of the machine. The additional steps and handrails provide added support.

# GROUND-LEVEL DAILY MAINTENANCE

All daily maintenance checks can be performed from ground level, making maintenance faster, easier, and safer. Checkpoints include the engine oil dipstick, fuel water separator, fuel tank water and sediment drains, and cooling system coolant level check.

# INSPECTION LIGHTING

Make service work easier and safer with optional inspection lighting. With the flip of a switch, lights will illuminate the engine, pump, battery, and radiator compartments to enhance visibility.

# CAT EQUIPMENT MANAGEMENT TECHNOLOGY

# TAKES THE GUESSWORK OUT OF MANAGING YOUR EQUIPMENT

Cat equipment management telematics technology helps take the complexity out of managing your jobsites – by gathering data generated by your equipment, materials, and people and serving it up to you in customizable formats.



# PRODUCT LINK™

Product Link™ collects data automatically and accurately from your assets — any type and any brand. Information such as location, hours, fuel usage, productivity, idle time, maintenance alerts, diagnostic codes, and machine health can be viewed online through web and mobile applications.



## VISIONLINK®

Access information anytime, anywhere with VisionLink® — and use it to make informed decisions that boost productivity, lower costs, simplify maintenance, and improve safety and security on your jobsite. With different subscription level options, your Cat dealer can help you configure exactly what you need to connect your fleet and manage your business without paying for extras you don't want. Subscriptions are available with cellular or satellite reporting (or both).

Caterpillar releases products, services, and technologies in each region at different time intervals. Please verify with your local Cat dealer for technology availability and specifications.

# INCREASE YOUR PRODUCTIVITY AND PROFIT

# WITH CAT ATTACHMENTS

You can easily expand the performance of your machine by utilizing any of the variety of Cat attachments. Each Cat attachment is designed to fit the weight and horsepower of Cat excavators for improved performance, safety, and stability.

**BUCKETS** 

### **GRAPPLES**

### **HYDRAULIC HAMMERS**

### PREVENT HAMMER WEAR AND TEAR







Protect your hammer tool from overheating and rapid wear. Auto hammer stop warns you after 15 seconds of continuous firing and then automatically shuts it off after 30 seconds – all to extend the tool's service life.

**MULTI-PROCESSORS** 

# **QUICK COUPLERS**

### **RAKES**

### **RIPPERS**









SECONDARY PULVERIZERS

SHEARS

**THUMBS** 

VIBRATORY PLATE COMPACTORS









# ATTACHMENT TRACKING MADE EASY

The Cat PL161 Attachment Locator is a Bluetooth device that makes finding your attachments and other gear quick and easy. The Cat app on your phone will locate the device automatically.



# **TECHNICAL SPECIFICATIONS**

See cat.com for complete specifications.

ENGINE	
Engine Model	Cat® C7.1
Engine Power – ISO 14396	151 kW 202 hp
ISO 14396 (DIN)	205 hp (metric)
Net Power – ISO 9249	150 kW 201 hp
ISO 9249 (DIN)	204 hp (metric)
Bore	105 mm 4 in
Stroke	135 mm 5 in
Displacement	7.01 L 428 in <sup>3</sup>

- Advertised power is tested per the specified standard in effect at the time of manufacture.
- Net power advertised is the power available at the flywheel when the engine is equipped with fan, air intake system, exhaust system and alternator.
- Engine speed at 2,200 rpm.

HYDRAULIC SYSTEM	
Main System – Maximum Flow (Implement)	560 L/min 148 gal/min
Maximum Pressure – Equipment	35 000 kPa 5,075 psi
Maximum Pressure – Travel	35 000 kPa 5,075 psi
Maximum Pressure – Swing	28 400 kPa 4,120 psi

	SWING MECHANISM		
Swing Speed			11.5 rpm
Maximum Swing Torque		105 kN⋅m	77,370 lbf-ft
waximum Swing Torque		III-NIX CUI	//,3/U IDI-IL

	WEIGHTS	
Operating Weight	27 800 kg	61,300 lb

Standard undercarriage, Reach boom, R3.2 m (10'6") stick, GD 1.20 m³ (1.57 yd³) bucket, 600 mm (24") triple grouser shoes, and 5800 kg (12,790 lb) counterweight.

Operating Weight 30 800 kg 67,900 lb

Long undercarriage, Reach boom, R3.2 (10'6") stick, HD 1.54  $\rm m^3$  (2.01 yd³) bucket, 800 mm (31") triple grouser shoes, and 6700 kg (14,770 lb) counterweight.

SERVICE REFILL CAPACITIES		
Fuel Tank	474 L	125.2 gal
Cooling System	25 L	6.6 gal
Engine Oil	25 L	6.6 gal
Swing Drive	10 L	2.6 gal
Final Drive (each)	5.5 L	1.5 gal
Hydraulic System (including tank)	310 L	81.9 gal
Hydraulic Tank	147 L	38.8 gal
Diesel Exhaust Fluid (DEF) Tank	41 L	10.8 gal

### **AIR CONDITIONING SYSTEM**

The air conditioning system on this machine contains the fluorinated greenhouse gas refrigerant R134a (Global Warming Potential = 1430). The system contains 0.85 kg of refrigerant, which has a  $\rm CO_2$  equivalent of 1.216 metric tonnes.

DIMENSIONS	
Boom	Reach 6.15 m (20'2")
Stick	Reach 3.2 m (10'6")
Bucket	HD 1.54 m <sup>3</sup> (2.01 yd <sup>3</sup> )
Shipping Height (top of cab)	3050 mm 10'0"
Handrail Height	3050 mm 10'0"
Shipping Length	10 420 mm 34'2"
Tail Swing Radius	3130 mm 10'3"
Counterweight Clearance	1110 mm 3'8"
Ground Clearance	490 mm 1'7"
Standard Undercarriage	
Track Length	4350 mm 14'4"
Length to Center of Rollers	3490 mm 11'5"
Track Gauge	2390 mm 7'10"
Transport Width – 600 mm (24") shoes	2990 mm 9'10"
Transport Width – 700 mm (28") shoes	3090 mm 10'2"
Transport Width – 800 mm (31") shoes	3190 mm 10'6"
Long Undercarriage	
Track Length	4860 mm 15'11"
Length to Center of Rollers	3990 mm 13'1"
Track Gauge	2590 mm 8'6"
Transport Width – 600 mm (24") shoes	3190 mm 10'6"
Transport Width – 700 mm (28") shoes	3290 mm 10'10"
Transport Width – 800 mm (31") shoes	3390 mm 11'1"
Transport Width – 900 mm (35") shoes	3490 mm 11'5"
WORKING RANGES AND FORCE	EES
Boom	Reach 6.15 m (20'2")
Stick	Reach 3.2 m (10'6")
Bucket	HD 1.54 m <sup>3</sup> (2.01 yd <sup>3</sup> )
Standard Undercarriage	
Maximum Digging Depth	7260 mm 23'10"
Maximum Reach at Ground Level	10 690 mm 35'1"
Maximum Cutting Height	10 020 mm 32'11"
Maximum Loading Height	6940 mm 22'9"
Minimum Loading Height	2280 mm 7'6"
Maximum Depth Cut for 2440 mm (8') Level Bottom	7100 mm 23'4"
Maximum Vertical Wall Digging Depth	6030 mm 19'9"
Bucket Digging Force (ISO)	179 kN 40,200 lbf
Stick Digging Force (ISO)	126 kN 28,300 lbf

# STANDARD & OPTIONAL EQUIPMENT

Standard and optional equipment may vary. Consult your Cat dealer for details.

CAB	STANDARD	OPTIONAL
Rollover protective structure (ROPS)	•	
Mechanical-suspension seat	<b>●</b> 1	
Air-suspension seat	• <sup>2</sup>	
High-resolution 203 mm (8 in) LCD touchscreen monitor	•	
CAT TECHNOLOGY	STANDARD	OPTIONAL
Cat® Product Link™	•	
Remote Flash	•	
Remote Troubleshoot	•	
Auto hammer stop	•	
ENGINE	STANDARD	OPTIONAL
Cat C7.1 single turbo diesel engine	•	
Two selectable power modes	•	
Auto engine speed control	•	
Auto engine idle shutdown	•	
52° C (125° F) high-ambient cooling capacity	•	
-32° C (-25° F) cold start capability		•
Double element air filter with integrated precleaner	•	
Reversing electric cooling fans	•	
Biodiesel capability up to B20	•	
HYDRAULIC SYSTEM	STANDARD	OPTIONAL
Boom and stick regeneration circuits	•	
Auto warm up	•	
Auto two-speed travel	•	
Boom and stick drift reduction valve	•	
Boom and stick lowering check valves		•
Hammer return filter circuit		•
Advanced tool control (two pump, one/two way high-pressure flow)	•2	•
Medium-pressure circuit		•
Quick coupler circuit		•

All	regions	except	Europe

<sup>&</sup>lt;sup>2</sup> Europe only

0. 40.4		
BOOM AND STICKS	STANDARD	OPTIONAL
6.15 m (20'2") Reach boom	•	
5.55 m (18'2") Mass boom		•3
3.75 m (12'4") Reach stick		•4
3.2 m (10'6") Reach stick		•
2.65 m (8'8") Reach stick		• <sup>5</sup>
2.5 m (8'2") Mass stick		•3
UNDERCARRIAGE AND STRUCTURES	STANDARD	OPTIONAL
Long undercarriage	• <sup>6</sup>	
Long narrow undercarriage		• <sup>2</sup>
Standard undercarriage	•7	
600 mm (24") triple grouser shoes		•8
600 mm (24") HD triple grouser shoes		•²
700 mm (28") HD triple grouser shoes		•2
800 mm (31") triple grouser shoes		•9
900 mm (35") triple grouser shoes		• <sup>2</sup>
Tie-down points on base frame	•	
6700 kg (14,770 lb) counterweight	<b>●</b> <sup>10</sup>	
5800 kg (12,790 lb) counterweight	<b>●</b> <sup>11</sup>	
ELECTRICAL SYSTEM	STANDARD	OPTIONAL
ELECTRICAL SYSTEM  Two 1,000 CCA maintenance free batteries	STANDARD  •	OPTIONAL
	STANDARD  •	OPTIONAL
Two 1,000 CCA maintenance free batteries Programmable time-delay LED working lights LED chassis light, left-hand/right-hand boom	STANDARD  •	OPTIONAL
Two 1,000 CCA maintenance free batteries Programmable time-delay LED working lights	• • •	OPTIONAL
Two 1,000 CCA maintenance free batteries Programmable time-delay LED working lights LED chassis light, left-hand/right-hand boom	STANDARD	OPTIONAL OPTIONAL
Two 1,000 CCA maintenance free batteries Programmable time-delay LED working lights LED chassis light, left-hand/right-hand boom lights, cab lights	•	
Two 1,000 CCA maintenance free batteries Programmable time-delay LED working lights LED chassis light, left-hand/right-hand boom lights, cab lights  SERVICE AND MAINTENANCE	•	
Two 1,000 CCA maintenance free batteries Programmable time-delay LED working lights LED chassis light, left-hand/right-hand boom lights, cab lights  SERVICE AND MAINTENANCE Scheduled Oil Sampling (S·O·S <sup>SM</sup> ) ports Ground-level and platform-level engine	•	
Two 1,000 CCA maintenance free batteries Programmable time-delay LED working lights LED chassis light, left-hand/right-hand boom lights, cab lights  SERVICE AND MAINTENANCE Scheduled Oil Sampling (S·O·S <sup>SM</sup> ) ports Ground-level and platform-level engine oil dipsticks	•	
Two 1,000 CCA maintenance free batteries Programmable time-delay LED working lights LED chassis light, left-hand/right-hand boom lights, cab lights  SERVICE AND MAINTENANCE Scheduled Oil Sampling (S·O·SSM) ports Ground-level and platform-level engine oil dipsticks Electric refueling pump with auto shutoff Integrated vehicle health management	•	
Two 1,000 CCA maintenance free batteries Programmable time-delay LED working lights LED chassis light, left-hand/right-hand boom lights, cab lights  SERVICE AND MAINTENANCE  Scheduled Oil Sampling (S·O·S <sup>SM</sup> ) ports Ground-level and platform-level engine oil dipsticks Electric refueling pump with auto shutoff Integrated vehicle health management system	STANDARD  •	OPTIONAL  •
Two 1,000 CCA maintenance free batteries Programmable time-delay LED working lights LED chassis light, left-hand/right-hand boom lights, cab lights  SERVICE AND MAINTENANCE Scheduled Oil Sampling (S·O·S <sup>SM</sup> ) ports Ground-level and platform-level engine oil dipsticks Electric refueling pump with auto shutoff Integrated vehicle health management system  SAFETY AND SECURITY	STANDARD  STANDARD	OPTIONAL  •
Two 1,000 CCA maintenance free batteries Programmable time-delay LED working lights LED chassis light, left-hand/right-hand boom lights, cab lights  SERVICE AND MAINTENANCE Scheduled Oil Sampling (S·O·S <sup>SM</sup> ) ports Ground-level and platform-level engine oil dipsticks Electric refueling pump with auto shutoff Integrated vehicle health management system  SAFETY AND SECURITY Rearview camera	STANDARD  STANDARD  STANDARD	OPTIONAL  •
Two 1,000 CCA maintenance free batteries Programmable time-delay LED working lights LED chassis light, left-hand/right-hand boom lights, cab lights  SERVICE AND MAINTENANCE Scheduled Oil Sampling (S·O·S <sup>SM</sup> ) ports Ground-level and platform-level engine oil dipsticks Electric refueling pump with auto shutoff Integrated vehicle health management system  SAFETY AND SECURITY Rearview camera Right-hand-sideview camera	STANDARD  STANDARD  STANDARD	OPTIONAL  •
Two 1,000 CCA maintenance free batteries Programmable time-delay LED working lights LED chassis light, left-hand/right-hand boom lights, cab lights  SERVICE AND MAINTENANCE Scheduled Oil Sampling (S·O·SSM) ports Ground-level and platform-level engine oil dipsticks Electric refueling pump with auto shutoff Integrated vehicle health management system  SAFETY AND SECURITY Rearview camera Right-hand-sideview camera Ground-level engine shutoff switch	STANDARD  STANDARD  STANDARD	OPTIONAL  •
Two 1,000 CCA maintenance free batteries  Programmable time-delay LED working lights  LED chassis light, left-hand/right-hand boom lights, cab lights  SERVICE AND MAINTENANCE  Scheduled Oil Sampling (S·O·S <sup>SM</sup> ) ports  Ground-level and platform-level engine oil dipsticks  Electric refueling pump with auto shutoff Integrated vehicle health management system  SAFETY AND SECURITY  Rearview camera  Right-hand-sideview camera  Ground-level engine shutoff switch  Right-hand handrail and handhold	STANDARD  STANDARD  STANDARD	OPTIONAL  •

<sup>&</sup>lt;sup>3</sup> Korea and Turkey only

<sup>&</sup>lt;sup>4</sup> North America only

<sup>&</sup>lt;sup>5</sup> Europe and Korea only

<sup>&</sup>lt;sup>6</sup> All regions except Japan; optional in Europe and Turkey

<sup>&</sup>lt;sup>7</sup> Japan and Turkey only; optional in Turkey

<sup>8</sup> All regions except North America; standard in Korea

<sup>&</sup>lt;sup>9</sup> All regions except Korea and Turkey; standard in North America

<sup>&</sup>lt;sup>10</sup> All regions except Japan

<sup>11</sup> Japan only

For more complete information on Cat products, dealer services and industry solutions, visit us on the web at www.cat.com.

© 2022 Caterpillar. All Rights Reserved.

Materials and specifications are subject to change without notice. Featured machines in photos may include additional equipment. See your Cat dealer for available options.

CAT, CATERPILLAR, LET'S DO THE WORK, their respective logos, Product Link, S•0•S, "Caterpillar Corporate Yellow", the "Power Edge" and Cat "Modern Hex" trade dress as well as corporate and product identity used herein, are trademarks of Caterpillar and may not be used without permission. VisionLink is a trademark of Caterpillar Inc., registered in the United States and in other countries.

www.cat.com www.caterpillar.com

AEXQ2458-04 Replaces AEXQ2458-03 Build Number: 07E (Europe, Japan, Korea, Turkey, N Am)

