Cat® Block Handling Tools

For wheel loaders Cat 980H/K/M, 986H and 988H/K



Features

Solutions

Reliable

Complete package

Performance

Cat Service

Benefits

Caterpillar block handling tools are the solution for handling large block and bolders in the demanding environment of quarry applications. Easy to interchange tools complement each other other to provide solutions were mostly needed.

Block handling tools are designed and built for a long service life by using the best suitable materials.

The combination of the Caterpillar machine and this set of seven dedicated block handling tools provides the best match for most block handling tasks in order to work in the most efficient way.

Caterpillar block handling tools are specialy designed for prying, loading, carrying, transporting, tilting, controling and moving very large squared blocks and bolders to get the best performance of both tools and machine. These tools are designed to withstand the demanding and harsh environment of block handling applications. Various work tools are available to assist operators in all block handling applications.

When you deal with Caterpillar you deal with a well-established technology leader with a global network and over 80 years' experience in the construction, mining, demolition an recycling industries



Block Handing Tools for wheel loaders 980H/K/M, 986H and 988H/K

Choosing the proper tools for the 980/988 block handling wheel loaders will lower operating cost and increase productivity.

Block Handling Quick Coupler

Can be used on block handling arrangements that have a hydraulic system equipped with a third valve. This quick coupler is designed for optimal utilization of lifting and break-out forces equipped with Caterpillar cylinder, safety valves, pressure and isolation valves, safety covers and lock-indicators. It has enhanced visibility and has been optimized for handling large rocks and blocks.









Breaker tine

Center mounted, heavy-duty single-piece forged fork tine is used for prying loose large stone blocks. Is build with an extra thick tine to handle a variety of materials in this demanding application.



Forks

Heavy-duty pallet forks are engineered to handle weight and load stress when maneuvering and placing blocks in quarry operations. Dual tine forks are designed to allow blocks to be placed close to the machine for greater balance and safe handling.



Clearing Rake

Used primarily for clearing and controlling loose objects at the quarry face and working levels. The block handling rake is designed with a curved boom for enhanced operator visibility and object placement. The length of the boom is matched to machine size for improved Performance.



Block Handling Work Tools are extreme duty tools built for the demanding quarry and block-handling markets. The complete system is based around a quick coupler and a series of rugged tools specifically for handling and manipulating large stone blocks. These tools are designed to withstand the demanding and harsh environment of block handling applications. Various work tools are available to assist operators in all block handling applications.

 \mathbf{r}

Block Handing Tools for wheel loaders 980H/K/M and 988H/K

Choosing the proper tools for the 980/988 block handling wheel loaders will lower operating cost and increase productivity.

Block Handling Quick Coupler

Can be used on block handling arrangements that have a hydraulic system equipped with a third valve. This quick coupler is designed for optimal utilization of lifting and break-out forces equipped with Caterpillar cylinder, safety valves, pressure and isolation valves, safety covers and lock-indicators. It has enhanced visibility and has been optimized for handling large rock and blocks.









Rock bucket

Heavy-duty bucket which offers superior durability, protection and performance in rock and overburden operations in block quarries. It includes large size teeth and segments. Its (high wear resistant) metal shell and bottom offer maximum strength, durability and wear life.



Marble bucket

Special bucket construction including The metal shell and bottom help the bucket effectively load large Blocks and boulders while maintaining durability. The corner teeth ease block tilting and handling. The heavy duty V-edge is particularly suited for handling high-value breakable marbles before cutting operations.



Block bucket

Special bucket construction to effectively load very large squared blocks and boulders. The deep carved sides and extra long heavy-duty bottom allow the special V-edge to penetrate under large blocks. The interior bucket profile allows blocks to further fit back in the bucket for increased load and lift capabilities and better balance and rack back. It's metal shell and bottom offers maximum strength, durability and wear life.

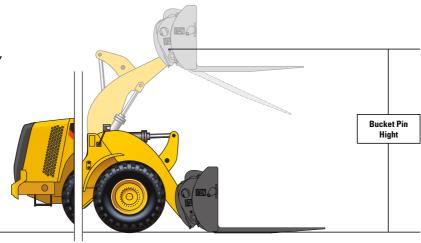


 $oldsymbol{4}$

980K/M

Curves - BH QC with Fork

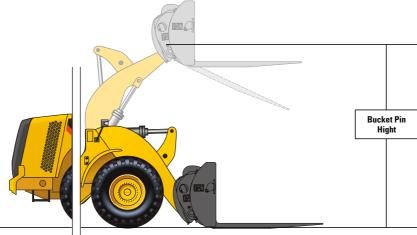
L5 Tires, Fork at 25 Degree Rack, 1524 mm (60 in) Tine, Block Handler Quick Coupler, Block Handler Quick Coupler Fork



980H

Curves – BH QC with BH Fork

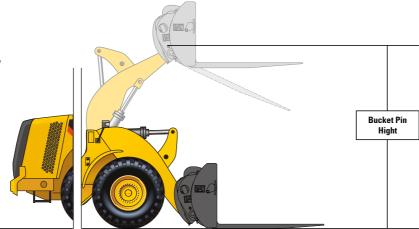
L5 Tires, Fork at 25 Degree Rack, 1524 mm (60 in) Tine, Block Handler Quick Coupler, Block Handler Quick Coupler Fork



986H

Curves – BH QC with BH Fork

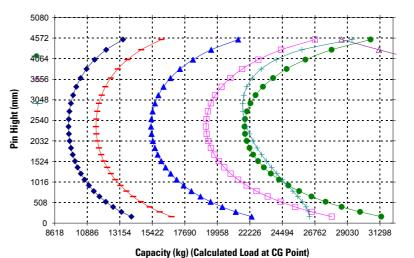
L5 Tires, Fork at 25 Degree Rack, 1524 mm (60 in) Tine, Block Handler Quick Coupler, Block Handler Quick Coupler Fork



Block Handling Fork Performance Curves

- → Payload (SAE J1197)
- Payload (CEN EN 474-3 Firm & Level)
- Static Tipping Load Straight
- Hydraulic Lift Capacity

- Payload (CEN EN 474-3 Rough Terrain)
- Static Tipping Load Articulated
- → Hydraulic Tilt Capacity



NOTE: Static tipping loads and operating weight are based on the following loader configuration: L3 Michelin XHA Tires, Air Conditioning, Ride Control, Powertrain Guard, Full Fluids, Fuel Tank, Coolant, Lubricants, and Operator.

Specifications and ratings conform to the following standards: SAE* J1197, SAE J732, CEN** EN 474-3.

The rated operating load for a loader equipped with a pallet fork is determined by:

SAE J1197: 50% of full turn static tipping load or hydraulic limit. CEN EN 474-3: 60% of full turn static tipping load on rough terrain or hydraulic limit

CEN EN 474-3: 80% of full turn static tipping load on firm and level ground or hydraulic limit.

*SAE - Society of Automotive Engineers

**CEN - European Committee for Standardization

3556 3048 Pin Hight (2540 1524 1016 14969 17237 19504 21772 24040 26308 28576 30844

NOTE: Static tipping loads and operating weight are based on the following loader configuration: L5 Bridgestone Bias Tires, Air Conditioning, Ride Control, Powertrain Guard, Full Fluids, Fuel Tank, Coolant, Lubricants, and Operator.

Specifications and ratings conform to the following standards: SAE* J1197, SAE J732, CEN** EN 474-3.

The rated operating load for a loader equipped with a pallet fork is determined by:

SAE J1197: 50% of full turn static tipping load or hydraulic limit. CEN EN 474-3: 60% of full turn static tipping load on rough terrain or hydraulic limit.

CEN EN 474-3: 80% of full turn static tipping load on firm and level ground or hydraulic limit.

NOTE: Static tipping loads and operating weight are based on the

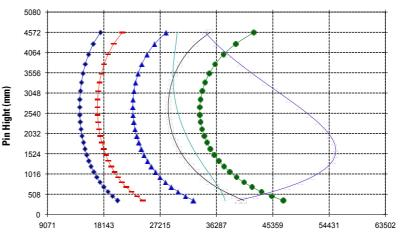
Conditioning, Ride Control, Powertrain Guard, Full Fluids, Fuel Tank,

following loader configuration: L3 Michelin XHA Tires, Air

*SAE - Society of Automotive Engineers

**CEN - European Committee for Standardization

Capacity (kg) (Calculated Load at CG Point)



Coolant, Lubricants, and Operator.

SAE* J1197, SAE J732, CEN** EN 474-3.

The rated operating load for a loader equipped with a pallet fork is determined by: SAE J1197: 50% of full turn static tipping load or hydraulic limit.

Specifications and ratings conform to the following standards:

CEN EN 474-3: 60% of full turn static tipping load on rough terrain or hydraulic limit.

CEN EN 474-3: 80% of full turn static tipping load on firm and level ground or hydraulic limit.

*SAE - Society of Automotive Engineers

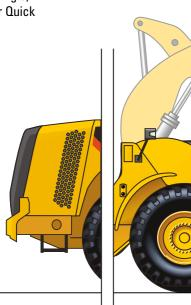
**CEN - European Committee for Standardization

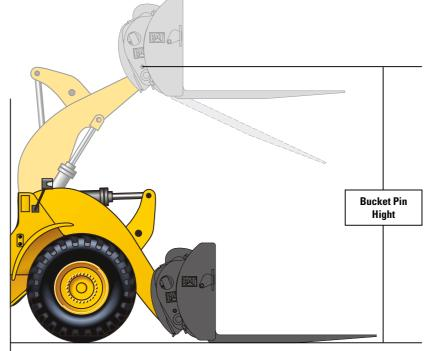
Pin Hight (

Capacity (kg) (Calculated Load at CG Point)

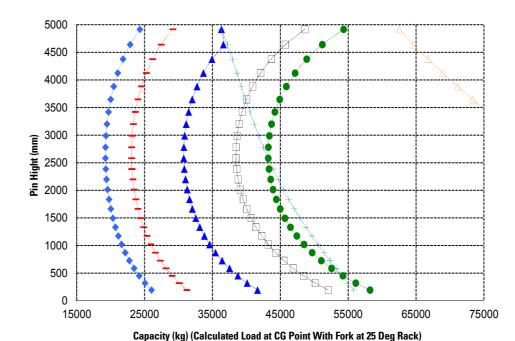
988K

Curves – BH QC with Fork L5 Tires, Fork at 25 degree Rack Angle, 1810 mm (71") Tine, Block Handler Quick Coupler and Block Handler Fork.





Block Handling Fork Performance Curves



- Payload (SAE J1197)
- Payload (CEN EN 474-3 Rough Terrain)
- → Payload (CEN EN 474-3 Firm & Level)
- → Static Tipping Load Articulated
- Static Tipping Load Straight
- Hydraulic Lift Capacity
- → Hydraulic Tilt Capacity

NOTE: Static tipping loads and operating weight are based on the following loader configuration: L5 Bridgestone Bias Tires, Air Conditioning, Ride Control, Powertrain Guard, Full Fluids, Fuel Tank, Coolant, Lubricants, and Operator.

Specifications and ratings conform to the following standards: SAE* J1197, SAE J732, CEN** EN 474-3.

The rated operating load for a loader equipped with a pallet fork is determined by: SAE J1197: 50% of full turn static tipping load or hydraulic limit. CEN EN 474-3: 60% of full turn static tipping load on rough terrain or hydraulic limit. CEN EN 474-3: 80% of full turn static tipping load on firm and level ground or hydraulic limit.

*SAE – Society of Automotive Engineers

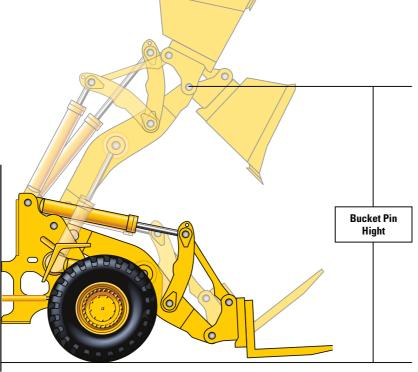
**CEN – European Committee for Standardization

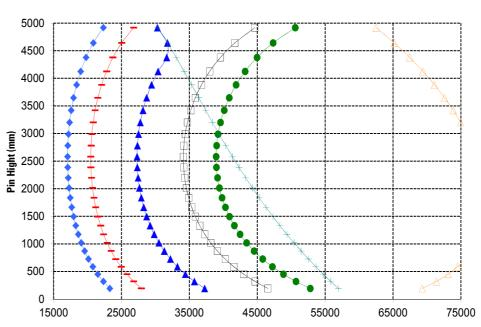
988H

Curves - BH QC with Fork

L5 Tires, Fork at 25 degree Rack Angle, 1810 mm (71") Tine, Block Handler Quick Coupler and Block Handler Fork.







Capacity (kg) (Calculated Load at CG Point With Fork at 25 Deg Rack)

- Payload (SAE J1197)
- Payload (CEN EN 474-3 Rough Terrain)
- → Payload (CEN EN 474-3 Firm & Level)
- ightharpoonup Static Tipping Load Articulated
- Static Tipping Load Straight
- Hydraulic Lift Capacity
- Hydraulic Tilt Capacity

NOTE: Static tipping loads and operating weight are based on the following loader configuration: L5 Bridgestone Bias Tires, Air Conditioning, Ride Control, Powertrain Guard, Full Fluids, Fuel Tank, Coolant, Lubricants, and Operator.

Specifications and ratings conform to the following standards: SAE* J1197, SAE J732, CEN** EN 474-3.

The rated operating load for a loader equipped with a pallet fork is determined by: SAE J1197: 50% of full turn static tipping load or hydraulic limit. CEN EN 474-3: 60% of full turn static tipping load on rough terrain or hydraulic limit. CEN EN 474-3: 80% of full turn static tipping load on firm and level ground or hydraulic limit.

*SAE – Society of Automotive Engineers

**CEN – European Committee for Standardization

Tool Specifications 980H/K/M

	980H/K/M		986		988	
Quick Coupler 1						
Width	1675 mm	11117	1715 mm	the de	2000 mm	Children P.
Height	800 mm		838 mm	1711	1030 mm	
Weight	1190 kg	THE PARTY OF	1252 kg		Only for use with 988 G	/ H 1638 kg
					2000 mm	88 1 F1 F8
					858 mm	
					Only for use with 988 K	1604 kg
			Can pick up 988 tools how	vever:		
			it is not recommended			
Quick Coupler 2		K/M Series				
Width	1442 mm	10000				
Height	841 mm	T W				
Weight	1004 kg					
Wedges	2x					
Breaker Tine						
Tine width	250 mm		On request		300mm	
Thicknes	200 mm				250mm	
Length	1100 mm				1200mm	
Capacity	100 Tons at 500 mm				70 Tons at 900mm	
REQUIRES	Coupler Block Handling 980				Coupler Block Handling	988
Fork 1	005		000		400	
Tine Width	305mm,		300 mm 145 mm		400 mm 150 mm	D - 10 1
Tine Thickness Width over the tines	105 mm 1415mm		145 mm 1400 mm		1611 mm	
	1415mm 1505 mm		1745 mm		1960 mm	
Tine Length Capacity	30 Tons at 750 mm		53 Ton at 600 mm		78 tons at 600 mm, 52 to	no at 000 mm
Weight	1786 kg		2626 kg		3897 kg	IIS at 900 IIIIII
Requires	Coupler Block Handling		Coupler Block Handling 98	86	Coupler Block Handling	988
Fork 2	Coupler Block Hariding	K/M Series	Couplet Block Harlaning St	00	Coupler Block Harianing	300
Tine Width	300 mm	IQIVI DETIES	N.A.		N.A.	
Tine Thickness	115 mm		14.7 (.		14.7 t.	
Width over the tines	1485 mm	4				
Tine Length	1871 mm	4				
Capacity	33 Tons at 600 mm					
Weight	1786 kg					
Requires	445-2520 Quick Coupler					
Clearing Rake						
Length	6000MM		On request		8000mm	
Weight	3393 kg				5000 kg	
Requires	Coupler Block Handling 980				Coupler Block Handling	988
Rock Bucket 1		THE RESERVE				THE RESERVE
Capacity	5.1 CUM	A STATE OF THE PARTY OF THE PAR	5.35 CUM		6.9 CUM	A STATE OF THE PARTY OF THE PAR
Weight	4200 kg	_	4415 kg	_	5962 kg	
Width	3645 mm	1000		1000	4020 mm	Lanne
	0 1 0 11 11 11 000		8x K110 Teeth tips not incl		8 long adapter, K130 Tip	
Requires	Coupler Block Handling 980		Coupler Block Handler 98	6	Coupler Block Handling	988
Rock Bucket 2	4.4.0004	K/M Series				
Capacity	4.4 CUM		N.A.		N.A.	
Weight	3338 kg					
Width	3492 mm					
Requires Marble Bucket	445-2520 Quick Coupler					
Capacity	4.8 CUM	THE REAL PROPERTY.	On request		6.6 CUM	THE REAL PROPERTY.
Weight	3800 kg		On request			
vvciyiii	with a spade-shape edge				5816 kg with a spade-shape edg	10
Requires	Coupler Block Handling 980				Coupler Block Handling	
Block Bucket	Soupler Blook Hallalling 300				Soupier Block Handling	J00
Capacity	6.8 CUM	MULICIA	On request		9.0 CUM	MAGGICLE
Weight	4500 kg		5044000		6000 kg	And the second
	with a V-shape edge for optima	al			with a V-shape edge for	optimal
Requires		, · · · · · · · · · · · · · · · · · · ·				
Requires	block handling 90 degrees but Coupler Block Handling 980				block handling 90 degre Coupler Block Handling	es bucket ope

Block Handling Application overview

	Prying loose blocks	Transporting blocks	Push and pull loose slabs from wall	Loading rock and overburden	Loading and tilting Marble blocks	Loading very large blocks
Breaket tine						
Fork						
Rake						
Rock Bucket						
Marble Bucket						
Block Bucket						



Clearing Rake

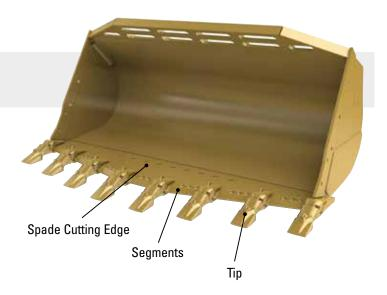


Fork

Block Handling Bucket Ground Engaging Tools and wear parts

Rock bucket

980	986H	988
1x Edge segment	8x Tooth K110	8x K130 tips and 1x segment group
3x Edge Segment RH	1x Cutting edge Spade	
3x Edge Segment LH		
8x Tip Long J450/J460		
2x Edge Cutting		



Marble bucket

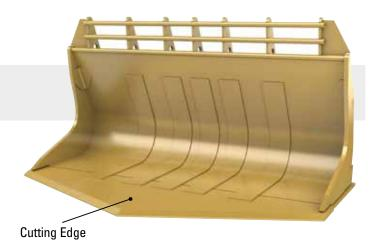
980	988
1x Tooth RH	2x Plate teeth RH
1x Tooth LH	2x Plate teeth LH
1x Edge Cutting	1x Edge Cutting



Tooth

Block bucket

980	988
1v Edgo Cutting	1x Edge Cutting



For more complete information on Cat products, dealer services, and industry solutions, visit us on the web at www.cat.com

© 2014 Caterpillar -- All Rights Reserved

Materials and specifications are subject to change without notice. Featured machines in photos may include additional equipment. See your Caterpillar dealer for available options.

CAT, CATERPILLAR, BUILT FOR IT, their respective logos, "Caterpillar Yellow" and the POWER EDGETM trade dress, as well as corporate and product identity used herein, are trademarks of Caterpillar and may not be used without permission.



AEXQ1142-02 (Q1-2015)

