416F2 Backhoe Loader





Engine			Weights		
Engine Model	Cat® C4.4	ACERT™	Operating Weight – Minimum	7214 kg	15,904 lb
Rated Net Power – SAE J1349	65 kW	87 hp	Operating Weight – Maximum (ROPS Capacity)	11 000 kg	24,251 lb
Rated Net Power – ISO 9249	66 kW	88 hp	Backhoe		
			Dig Depth – Standard	4348 mm	14'3"
			Dia Depth – E-Stick Extended	5441 mm	17'11"

Features

All New Operator Station

Built with the operator in mind, the new F2 Backhoe Loader cab provides additional machine control at the operator's fingertips, with differential lock on the loader joystick. The ergonomically designed cab provides all day comfort for a more productive day.

Industry Leading Hydraulic Technology

Load sensing piston pump and flow sharing valves provide a hydraulic system designed for smooth operation, increased fuel efficiency, quieter operation and full forces at any engine speed allowing the operator to match power to job demand.

Backhoe Controllability

Now available in pilot controlled joysticks, the F2 Backhoe Loader maximizes the hydraulic performance and power of the loading sensing, flow sharing system.

Greater Versatility

Quick and easy attachment changing provides increased versatility and the ability to match the correct tool to the job application. The hydraulic backhoe coupler allows for a tool change without exiting the operation station.

Superior Power and Performance

Industry leading structural design and hydraulics mean greater lifting power and breakout forces. Machine aggressiveness delivers outstanding productivity in the toughest applications.

Contents

Uperator Station	4
Power Train	6
Advanced Hydraulics	7
Backhoe Performance	8
Loader Performance	8
Work Tools	9
Serviceability	10
Customer Support	10
Specifications	11
Standard Equipment	19
Optional Equipment	20
Notes	21





Experience the new Cat 416F2 Backhoe Loader with features including spacious operator station, optional pilot controls, superior durability and outstanding performance. Safely operate on the job site with quieter hydraulics, increased visibility, and the ability to have four wheel braking engaged without wearing on tires or drive train.







Backhoe Controls

Mechanical controls provide the feedback operators look for in trenching applications. Low effort hydraulics reduce operator fatigue while maintaining performance. Optional joystick controls allow the operator to customize the pod location and control pattern.



Unmatched Comfort

The ergonomic, automotive style operator station helps you work comfortably and productively all day long. Choose the configuration that meets your needs — Canopy, Cab Deluxe or Cab Deluxe with Air Conditioning. Other features include:

- Adjustable air suspension seat
- Tilt and telescoping steering column
- Excellent visibility over hood and up to bucket dump
- Pantograph windshield wiper
- · Large front windshield screen
- Large LCD gauge cluster screen
- Ample legroom
- Differential lock button on loader lever
- Large opening windows
- · Solid roof cab
- · LED brake lights

Ride Control

The optional Ride Control System smoothes the ride in all conditions, including load and carry, highway roading or simply moving around the job site. The result can be increased operator comfort, potentially reducing operator fatigue, and improved material retention.

Premium Gauge Cluster

Bright and large LCD screen makes it easy to monitor machine operation and settings. LED indicator lights and audible alarms allow the machine to clearly communicate with the operator.

Safety Getting in and out of the Cab

New longer grab handles and ergonomic step placement makes it easy to maintain three points of contact when getting in and out of the cab.







Cat Engine

The Cat C4.4 ACERT engine operates quietly while delivering performance and durability. The engine meets U.S. EPA Tier 4 Final emission standards. Engine features include:

- Selective catalytic reduction
- Diesel oxidation catalyst
- Diesel exhaust fluid with system purge
- · Limited operator interaction

Transmission

The standard power shuttle transmission provides four speeds forward and reverse. Hydraulically shifted clutches allow onthe-go direction and travel speed shifts.

- Hydraulic proportional control valves deliver smooth speed and directional shifts.
- Four Wheel Drive option improves mobility and loader performance in poor underfoot conditions and can be activated on-the-go.

Brake Mode Selector

Brake mode selector switch has three positions: two wheel drive, two wheel drive with all wheel braking and four wheel drive. Two wheel drive with all wheel braking provides better tire life while roading and engages the front axle when brakes are applied for improved braking performance. Brake mode selector is included in the 4WD package.



Load Sensing Hydraulics

Closed center hydraulic system matches pressure and flow to application demand. Whether you're in full trenching mode or digging around delicate services, you remain in control. In applications such as production trenching where speed is important, the system will provide the flow needed to get the job done quickly and efficiently. The load sensing hydraulic system provides:

- · Better fuel efficiency
- Quieter operation
- Reduced component wear
- Cooler hydraulic temperatures
- Full forces at any engine speed

Flow Sharing Valves

Specifically tuned hydraulic valves allow for the multifunction of hydraulic components, without machine manipulation. Hydraulic fluid is shared between implements so that operation isn't interrupted.

Hydraulic Lines

Combination two way and one way flow hydraulic lines add versatility to the machine. By simply changing the lever position, the machine can efficiently run either style hydro mechanical tool.



Loader Performance Powerful front loader.

Powerful front loader.

Front loader arms deliver more reach, dump height and breakout.

Single Tilt

The standard single tilt loader linkage features strong lift and breakout forces for solid performance in backfilling and truck loading applications with pin-on buckets. The 416F2 is equipped with either a general purpose or multi-purpose pin-on bucket to meet your specific needs.

Return-to-Dig

The return-to-dig system reduces loading cycle times by bringing the loader bucket back to the dig position with an easy pull of the lever. By the time the loader bucket is at ground level, the bucket is angled correctly for the next load or cut.

Backhoe Performance

Superior digging forces.

Boom

The excavator-style boom is built for optimum performance and durability. The curved design provides added clearance when digging over obstacles or loading trucks. The narrow boom enhances the viewing area to the bucket and the trench throughout the operating range. More robust swing casting and double clevis design improves durability and reliability.


Stick

Serrated edges on the stick provide improved material clamping for clearing and demolition applications. The optional extendible stick (E-stick) increases reach and dig depth by approximately 1.2 m (4 ft).

Thumbs

Thumb mounting provisions are standard on every Cat Backhoe Loader for added machine versatility. Cat hydraulic thumbs are available for even greater versatility. Mechanical thumbs are also available through your Cat dealer.







Do more jobs with one machine.

Backhoe Work Tools

Increase the versatility of your machine with the large selection of backhoe attachments:

- Buckets Standard Duty, Heavy Duty, Heavy Duty Rock, Soil Excavation, Coral and Ditch Cleaning
- Cold Planers
- Hammers
- Augers
- Rippers
- Thumbs (mechanical and hydraulic)
- Vibratory Plate Compactors
- Quick Couplers

Loader Work Tools

A wide range of loader attachments is available including:

- General Purpose Bucket
- Multi Purpose Bucket
- Side Dump Bucket
- Forks

Diagonal Retention System

Heavy duty bucket teeth are attached with diagonal pins rather than horizontal pins for easy exchange without the use of special tools.

Backhoe Quick Coupler

Manual or hydraulic backhoe couplers make rear tool exchange quick and easy. New Cat dual lock coupler has a self-adjusting wedge design to ensure a tight fit. It also features a safety lock that automatically engages.





Serviceability

Easy maintenance helps keep your machine working.



Minimize Your Downtime

Convenient service features make maintenance easy, reducing your downtime:

- Hinged cooling pack provides easy access
- Tilt up hood provides easy, convenient access to all engine check points
- Engine side panels remove easily without the use of tools
- Cat Product Link[™] system (optional) provides remote reporting of machine location and operating system parameters

Customer Support

Unmatched support makes the difference.

Renowned Dealer Support

From helping you choose the right machine to knowledgeable ongoing support, Cat dealers provide the best in sales and service.

- Preventive maintenance programs and guaranteed maintenance contracts
- · Best-in-class parts availability
- Operator training to help boost your profits
- Genuine Cat Remanufactured parts



Engine		
Engine Model	Cat C4.4 A	CERT
Gross Power		
SAE J1995	71 kW	95 hp
ISO 14396	70 kW	94 hp
Rated Net Power @ 2,200 rpm		
SAE J1349	65 kW	87 hp
ISO 9249	66 kW	88 hp
EEC 80/1269	66 kW	88 hp
Net Peak Power @ 1,800 rpm		
SAE J1349	79 kW	106 hp
ISO 9249	80 kW	107 hp
EEC 80/1269	80 kW	107 hp
Bore	105 mm	4.13 in
Stroke	127 mm	5 in
Displacement	4.4 L	268 in ³
Net Torque Rise @ 1,400 rpm – SAE J1349	56%	
Net Peak Torque @ 1,400 rpm	438 N·m	323 lbf-ft

- Engine meets U.S. EPA Tier 4 Final emission standards.
- Net power ratings apply at 2,200 rpm when tested under the specified conditions for the specified standard.
- Net power advertised is the power available at the flywheel when the engine is equipped with fan, air cleaner, muffler and alternator.
- Based on standard air conditions of 25° C (77° F) and 99 kPa (29.32 in) in dry barometer.
- Used 35° API gravity fuel having an LHV of 42 780 kJ/kg (18,390 BTU/lb) when used at 30° C (89° F) (reference a fuel density of 838.9 g/L [7.001 lb/gal]).
- No derating required up to 3000 m (9,843 ft).
- Net torque rise meets SAE J1349.
- Net peak power ratings apply at conditions specified above.

Weights*		
Operating Weight – Minimum	7214 kg	15,904 lb
Operating Weight – Maximum (ROPS Capacity)	11 000 kg	24,251 lb
Cab, ROPS/FOPS	163 kg	359 lb
Air Conditioning	46 kg	101 lb
Four Wheel Drive	178 kg	392 lb
MP Bucket (0.96 m³/1.25 yd³) (no forks or teeth)	745 kg	1,642 lb
Extendible Stick	299 kg	659 lb
Counterweights (Option 1)	115 kg	255 lb
Counterweights (Option 2)	240 kg	530 lb
Counterweights (Option 3)	460 kg	1,015 lb

^{*} Specifications shown are for machine equipped with OROPS canopy, 2WD, standard stick, 0.76 m³ (1.0 yd³) general purpose loader bucket, 610 mm (24 in) heavy duty backhoe bucket, 115 kg (255 lb) counterweight, 80 kg (176 lb) operator and full fuel tank.

Transmission			
Power Shuttle Transmission – Sta	ındard		
Forward – 1st	5.4 km/h	3.4 mph	
Forward – 2nd	8.9 km/h	5.5 mph	
Forward – 3rd	20 km/h	12 mph	
Forward – 4th	36 km/h	23 mph	
Reverse – 1st	5.4 km/h	3.4 mph	
Reverse-2nd	8.9 km/h	5.5 mph	
Reverse – 3rd	20 km/h	12 mph	
Reverse – 4th	36 km/h	23 mph	

- Forward/reverse electric power shuttle is controlled by a conveniently placed, hand operated lever that provides instant direction changes between forward and reverse through power hydraulic clutches.
- Torque converter free-wheel clutch allows the converter stator to free-wheel during high speed, low torque conditions such as roading.
- Single-stage, 2.63:1 stall ratio.
- Travel speeds of two wheel drive backhoe loader at full throttle when equipped with 19.5×24 rear tires.

Axle Ratings		
Front Axle, 2WD		
Static	22 964 kg	50,582 lb
Dynamic	9186 kg	20,233 lb
Front Axle, 4WD		
Static	22 964 kg	50,582 lb
Dynamic	9186 kg	20,233 lb
Rear Axle		
Static	22 964 kg	50,582 lb
Dynamic	9186 kg	20,233 lb

Hydraulic SystemTypeClosed CenterPump TypeVariable Flow, Axial PistonPump Capacity @ 2,200 rpm132 L/min35 gal/minSystem Pressure – Backhoe23 000 kPa3,336 psiSystem Pressure – Loader23 000 kPa3,336 psi

Steering		
Туре	Front Wheel	
Power Steering	Hydrostatic	
Bore	65 mm	2.6 in
Stroke	120 mm	4.7 in
Rod Diameter	36 mm	1.4 in
Axle Oscillation	11°	
Turning Circle – 2WD/4WD (inner wh	eel not braked)
Outside, Front Wheels	8.18 m	26'10"
Outside, Widest Loading Bucket	10.97 m	36'0"

416F2 Specifications

Service Refill Capacities							
Cooling System with Air Conditioning	22 L	5.8 gal					
Fuel Tank	160 L	42 gal					
Diesel Exhaust Fluid (DEF)*	19 L	5 gal					
Engine Oil with Filter	8.8 L	2.3 gal					
Transmission – Power Shuttle							
2WD	15 L	4 gal					
4WD	15 L	4 gal					
Rear Axle	16.5 L	4.4 gal					
Planetaries	1.7 L	0.4 gal					
Front Axle (4WD)	11 L	2.9 gal					
Planetaries	0.7 L	0.2 gal					
Hydraulic System	90 L	23.8 gal					
Hydraulic Tank	40 L	10.6 gal					

- * Must meet the requirements outlined in ISO 22241.
- Requires ultra-low sulfur fuel </= 15 ppm fuel sulfur.

Tires

Choices listed as combination of front/rear tires:

- Front: 11L-16 (12 ply) F-3; Rear: 19.5L-24 (12 ply) R4 ATU
- Front: 12.5/80-18 (12 ply) 1-3; Rear: 19.5L-24 (12 ply) ATU
- Front: 12.5/80-18 NHS (12 ply) 1-3; Rear: 21L-24 (16 ply) R4 ATU
- Front: 340/80R18; Rear: 19.5L-24 (12 ply) R4 ATU

Standards	
Brakes	SAE J/ISO 3450; ISO 3450 1996
Cab – ROPS	SAE J1040 MAY94; ISO 3741 1994
Cab – FOPS	SAE J/ISO 3449 APR98 LEVEL II and ISO 3449: 1992 LEVEL II
Cab – Sound	ANSI/SAE J1166 OCT98 is 79 dB(A)
Exterior Sound	SAE J188 JUN86 is 76 dB(A)

Engine Features

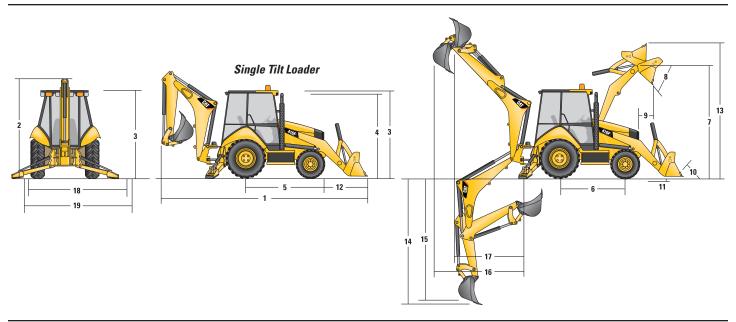
- Regeneration is passive and does not require any input from the operator or disrupt work.
- Three-ring pistons made of lightweight, silicon/aluminum alloy for strength and maximum thermal conductivity.
- Forged chrome/molybdenum-steel crankshaft with salt bath nitrocarburized pins and journals.
- Front and rear crankshaft oil seals are "lip" type Viton and PTFE designs featuring an integral dust lip.
- For durability, inlet valves are nitrided, martensitic chrome silicon steel, while exhaust valves are nitrided, austenitic chrome manganese-nickel steel.
- Cylinder block is high strength, cast iron alloy of deep skirt, monobloc design for increased strength and long life.
- Cylinder head is high strength, cast iron alloy construction with extra duty wall and deck thickness. Intake and exhaust ports are precision cast to promote optimum gas flow.
- Direct injection fuel system provides accurate fuel delivery and efficiency.
- Dry-type axial seal air cleaner with integral precleaner, automatic dust ejection system, and filter condition indicator.
- Direct electric, 12-volt starting and charging system with 880 CCA Group 31 maintenance free battery.
- Standard glow plug starting aid system for efficient cold weather starting.
- High contact ratio/gear train, peripheral fixed isolation top cover and open deck block design reduce bare engine noise.
- Higher low end torque for better engine/machine performance.
- Engine is equipped with electric fuel priming pump.

Brakes

Features:

- Brakes meet the following standards: SAE J1473 and ISO 3450 requirements.
- Self-adjusting, completely enclosed and sealed.
- Foot operated brake pedals can be interlocked for roading.
- Parking/secondary brakes are independent of the service brake system. Parking brake is mechanically applied through an adjustable hand lever located on the right console.

Machine Dimensions

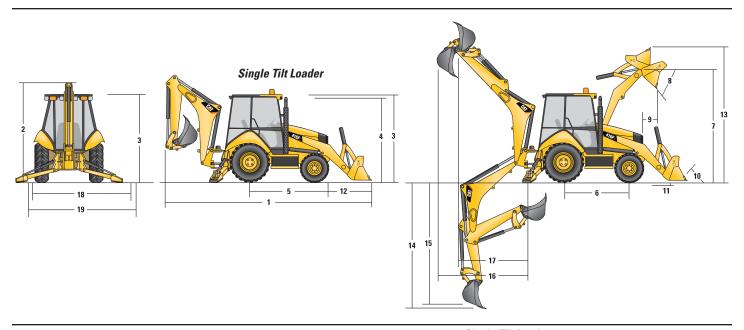


	Single Tilt Loader							
	General Purpose General Purpose Multi Purpose (0.76 m³/1.00 yd³) (0.96 m³/1.25 yd³) (1.00 m³/1.31 yd³)			Multi Pu with F (1.00 m³/1	orks			
Overall Length (Loader on Ground) – Standard Stick	7027 mm	23'1"	7140 mm	23'5"	7057 mm	23'2"	7057 mm	23'2"
Overall Length (Loader on Ground) – Extendible Stick	7033 mm	23'1"	7145 mm	23'5"	7063 mm	23'2"	7063 mm	23'2"
Overall Transport Length – Standard Stick	7085 mm	23'3"	7168 mm	23'6"	7132 mm	23'5"	7132 mm	23'5"
Overall Transport Length – Extendible Stick	7091 mm	23'3"	7174 mm	23'6"	7137 mm	23'5"	7137 mm	23'5"
Overall Transport Height – Standard Stick	3577 mm	11'9"	3577 mm	11'9"	3577 mm	11'9"	3577 mm	11'9"
Overall Transport Height – Extendible Stick	3631 mm	11'11"	3631 mm	11'11"	3631 mm	11'11"	3631 mm	11'11"
Overall Width	2322 mm	7'7"	2322 mm	7'7"	2322 mm	7'7"	2322 mm	7'7"
Height to Top of Cab/Canopy	2819 mm	9'3"	2819 mm	9'3"	2819 mm	9'3"	2819 mm	9'3"
Height to Top of Exhaust Stack	2744 mm	9'0"	2744 mm	9'0"	2744 mm	9'0"	2744 mm	9'0"
Height to Loader Hinge Pin (transport)	381 mm	1'3"	381 mm	1'3"	432 mm	1'5"	432 mm	1'5"
Ground Clearance (minimum)	294 mm	1'0"	294 mm	1'0"	294 mm	1'0"	294 mm	1'0"
Rear Axle Centerline to Front Grill	2705 mm	8'10"	2705 mm	8'10"	2705 mm	8'10"	2705 mm	8'10"
Front Wheel Tread Gauge	1895 mm	6'3"	1895 mm	6'3"	1895 mm	6'3"	1895 mm	6'3"
Rear Wheel Tread Gauge	1714 mm	5'7"	1714 mm	5'7"	1714 mm	5'7"	1714 mm	5'7"
Wheelbase 2WD/AWD	2200 mm	7'3"	2200 mm	7'3"	2200 mm	7'3"	2200 mm	7'3"
	Standard Stick Overall Length (Loader on Ground) – Extendible Stick Overall Transport Length – Standard Stick Overall Transport Length – Extendible Stick Overall Transport Height – Standard Stick Overall Transport Height – Extendible Stick Overall Width Height to Top of Cab/Canopy Height to Top of Exhaust Stack Height to Loader Hinge Pin (transport) Ground Clearance (minimum) Rear Axle Centerline to Front Grill Front Wheel Tread Gauge Rear Wheel Tread Gauge	Overall Length (Loader on Ground) – 7027 mm Standard Stick Overall Length (Loader on Ground) – 7033 mm Extendible Stick Overall Transport Length – Standard Stick 7085 mm Overall Transport Length – Extendible Stick 7091 mm Overall Transport Height – Standard Stick 3577 mm Overall Transport Height – Extendible Stick 3631 mm Overall Width 2322 mm Height to Top of Cab/Canopy 2819 mm Height to Top of Exhaust Stack 2744 mm Height to Loader Hinge Pin (transport) 381 mm Ground Clearance (minimum) 294 mm Rear Axle Centerline to Front Grill 2705 mm Front Wheel Tread Gauge 1895 mm Rear Wheel Tread Gauge 1714 mm	Overall Length (Loader on Ground) – 7027 mm 23'1" Standard Stick Overall Length (Loader on Ground) – 7033 mm 23'1" Extendible Stick Overall Transport Length – Standard Stick 7085 mm 23'3" Overall Transport Length – Extendible Stick 7091 mm 23'3" Overall Transport Height – Standard Stick 3577 mm 11'9" Overall Transport Height – Extendible Stick 3631 mm 11'11" Overall Width 2322 mm 7'7" Height to Top of Cab/Canopy 2819 mm 9'3" Height to Top of Exhaust Stack 2744 mm 9'0" Height to Loader Hinge Pin (transport) 381 mm 1'3" Ground Clearance (minimum) 294 mm 1'0" Rear Axle Centerline to Front Grill 2705 mm 8'10" Front Wheel Tread Gauge 1895 mm 6'3" Rear Wheel Tread Gauge 1714 mm 5'7"	Overall Length (Loader on Ground) – 7027 mm 23'1" 7140 mm Standard Stick Overall Length (Loader on Ground) – 7033 mm 23'1" 7145 mm Extendible Stick Overall Transport Length – Standard Stick 7085 mm 23'3" 7168 mm Overall Transport Length – Extendible Stick 7091 mm 23'3" 7174 mm Overall Transport Height – Standard Stick 3577 mm 11'9" 3577 mm Overall Transport Height – Extendible Stick 3631 mm 11'11" 3631 mm Overall Width 2322 mm 7'7" 2322 mm Height to Top of Cab/Canopy 2819 mm 9'3" 2819 mm Height to Top of Exhaust Stack 2744 mm 9'0" 2744 mm Height to Loader Hinge Pin (transport) 381 mm 1'3" 381 mm Ground Clearance (minimum) 294 mm 1'0" 294 mm Rear Axle Centerline to Front Grill 2705 mm Front Wheel Tread Gauge 1895 mm 6'3" 1895 mm Rear Wheel Tread Gauge 1714 mm 5'7" 1714 mm	General Purpose (0.76 m³/1.00 yd³) General Purpose (0.96 m³/1.25 yd³) Overall Length (Loader on Ground) − Standard Stick 7027 mm 23'1" 7140 mm 23'5" Overall Length (Loader on Ground) − Extendible Stick 7033 mm 23'1" 7145 mm 23'5" Overall Transport Length − Standard Stick 7085 mm 23'3" 7168 mm 23'6" Overall Transport Length − Extendible Stick 7091 mm 23'3" 7174 mm 23'6" Overall Transport Height − Standard Stick 3577 mm 11'9" 3577 mm 11'9" Overall Width 2322 mm 7'7" 2322 mm 7'7" Height to Top of Cab/Canopy 2819 mm 9'3" 2819 mm 9'3" Height to Loader Hinge Pin (transport) 381 mm 1'3" 381 mm 1'3" Ground Clearance (minimum) 294 mm 1'0" 294 mm 1'0" Rear Axle Centerline to Front Grill 2705 mm 8'10" 2705 mm 8'10" Front Wheel Tread Gauge 1714 mm 5'7" 1714 mm 5'7"	General Purpose (0.76 m³/1.00 yd³) General Purpose (0.96 m³/1.25 yd³) Multi Pt (1.00 m³/1) Overall Length (Loader on Ground) – Standard Stick 7027 mm 23'1" 7140 mm 23'5" 7057 mm Overall Length (Loader on Ground) – Extendible Stick 7033 mm 23'1" 7145 mm 23'5" 7063 mm Overall Transport Length – Standard Stick 7085 mm 23'3" 7168 mm 23'6" 7132 mm Overall Transport Length – Extendible Stick 7091 mm 23'3" 7174 mm 23'6" 7137 mm Overall Transport Height – Standard Stick 3577 mm 11'9" 3577 mm 11'9" 3577 mm Overall Transport Height – Extendible Stick 3631 mm 11'11" 3631 mm 11'11" 3631 mm Overall Width 2322 mm 7'7" 2322 mm 7'7" 2322 mm Height to Top of Cab/Canopy 2819 mm 9'3" 2819 mm 9'3" 2819 mm Height to Loader Hinge Pin (transport) 381 mm 1'3" 381 mm 1'3" 432 mm Ground Clearance (minimum) 294 mm	General Purpose (0.76 m³/1.25 yd³) General Purpose (0.96 m³/1.25 yd³) Multi Purpose (1.00 m³/1.31 yd³) Overall Length (Loader on Ground) − Standard Stick 7027 mm 23'1" 7140 mm 23'5" 7057 mm 23'2" Overall Length (Loader on Ground) − Extendible Stick 7033 mm 23'3" 7145 mm 23'5" 7063 mm 23'2" Overall Transport Length − Standard Stick 7085 mm 23'3" 7168 mm 23'6" 7132 mm 23'5" Overall Transport Length − Extendible Stick 7091 mm 23'3" 7174 mm 23'6" 7137 mm 23'5" Overall Transport Height − Standard Stick 3577 mm 11'9" 3577 mm 11'9" 3577 mm 11'9" 3577 mm 11'9" Overall Width 2322 mm 7'7" Height to Top of Cab/Canopy 2819 mm 9'3" 2819 mm 9'3" 2819 mm 9'3" 2819 mm 9'3" Height to Loader Hinge Pin (transport) 381 mm 1'3"	General Purpose (0.76 m³/1.00 yd³) General Purpose (0.96 m³/1.25 yd³) Multi Purpose (1.00 m³/1.31 yd³) No57 mm Overall Length (Loader on Ground) — 7033 mm 23'1" 7145 mm 23'5" 7063 mm 23'2" 7063 mm Overall Transport Length – Standard Stick 7091 mm 23'3" 7174 mm 23'6" 7137 mm 23'5" 7137 mm 23'5" </th

Dimensions and performance specifications shown are for machines equipped with 12.5/80-18 SGL front tires, 19.5L-24 IT525 rear tires, ROPS canopy, standard stick with 610 mm (24 in) standard duty bucket, 0.76 m³ (1.00 yd³) loader bucket and standard equipment unless otherwise specified.

416F2 Specifications

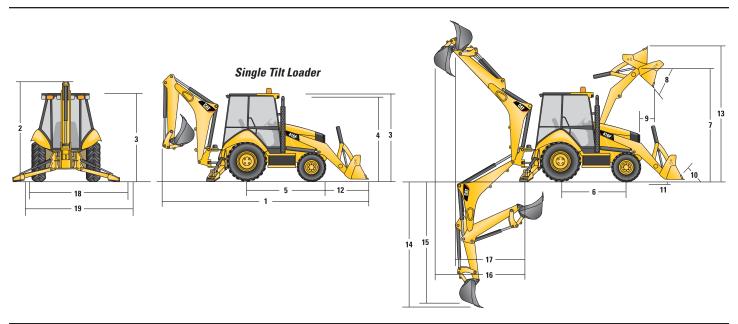
Loader Bucket Dimensions and Performance



		Single Tilt Loader							
			Purpose /1.00 yd³)		Purpose /1.25 yd³)		urpose (1.31 yd³)	with	Purpose Forks /1.31 yd³)
	Capacity (SAE rated)	0.76 m ³	1.00 yd³	0.96 m ³	1.25 yd³	1.00 m ³	1.31 yd³	1.00 m ³	1.31 yd³
	Overall Bucket Width	2262 mm	89"	2262 mm	89"	2279 mm	90"	2279 mm	90"
	Lift Capacity at Maximum Height	3062 kg	6,751 lb	2964 mm	6,535 lb	2771 kg	6,108 lb	2656 kg	5,855 lb
	Lift Breakout Force	47 919 N	10,772 lbf	45 326 N	10,189 lbf	44 392 N	9,979 lbf	42 904 N	9,645 lbf
	Tilt Breakout Force	54 629 N	12,281 lbf	45 993 N	10,339 lbf	52 674 N	11,841 lbf	51 760 N	11,636 lbf
	Tipping Load at Breakout Point	6831 kg	15,059 lb	6358 kg	14,016 lb	6428 kg	14,172 lb	6286 kg	13,858 lb
7	Maximum Hinge Pin Height	3474 mm	11'5"	3474 mm	11'5"	3474 mm	11'5"	3474 mm	11'5"
8	Dump Angle at Full Height	4	4°	4	4°	4	4°	4	4°
	Dump Height at Maximum Angle	2824 mm	9'3"	2746 mm	9'0"	2798 mm	9'2"	2798 mm	9'2"
9	Dump Reach at Maximum Angle	727 mm	2'5"	808 mm	2'8"	716 mm	2'4"	716 mm	2'4"
10	Maximum Bucket Rollback at Ground Level	3	7°	3′	7°	38	3°	3	8°
11	Digging Depth	83 mm	3"	83 mm	3"	110 mm	4"	110 mm	4"
	Maximum Grading Angle	11	6°	11	2°	11	6°	11	.6°
	Width of Dozer Cutting Edge	N	/A	N	/A	2262 mm	7'5"	2262 mm	7'5"
12	Grill to Bucket Cutting Edge, Carry Position	1404 mm	4'7"	1487 mm	4'11"	1451 mm	4'9"	1451 mm	4'9"
13	Maximum Operating Height	4206 mm	13'10"	4355 mm	14'3"	4404 mm	14'5"	4878 mm	16'0"
	Jaw Opening Maximum	N	/A	N.	/A	790 mm	2'7"	790 mm	2'7"
	Bucket Jaw Clamping Force	N	/A	N.	/A	50 600 N	11,375 lbf	50 600 N	11,375 lbf
	Weight (does not include teeth or forks)	384 kg	847 lb	451 kg	994 lb	745 kg	1,642 lb	915 kg	2,017 lb

Dimensions and performance specifications shown are for machines equipped with 12.5/80-18 SGL front tires, 19.5L-24 IT525 rear tires, ROPS canopy, standard stick with 610 mm (24 in) standard duty bucket, 0.76 m^3 (1.00 yd³) loader bucket and standard equipment unless otherwise specified.

Backhoe Dimensions and Performance



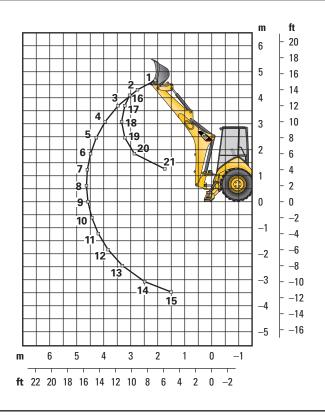
	Standa	rd Stick	E-Stick F	etracted	E-Stick I	E-Stick Extended	
14 Digging Depth, SAE (maximum)	4348 mm	14'3"	4389 mm	14'5"	5441 mm	17'11"	
15 Digging Depth, 610 mm (2 ft) Flat Bottom	4309 mm	14'2"	4350 mm	14'4"	5404 mm	17'10"	
Reach from Rear Axle Centerline at Ground Line	6702 mm	22'1"	6738 mm	22'2"	7742 mm	25'6"	
16 Reach from Swing Pivot at Ground Line	5612 mm	18'5"	5648 mm	18'7"	6652 mm	21'10"	
Maximum Operating Height	5525 mm	18'2"	5549 mm	18'3"	6286 mm	20'8"	
Loading Height	3643 mm	11'11"	3600 mm	11'9"	4170 mm	13'7"	
17 Loading Reach	1838 mm	6'0"	1925 mm	6'4"	2840 mm	9'4"	
Swing Arc	18	0°	18	180°		0°	
Bucket Rotation	20)5°	20	5°	205°		
18 Stabilizer Spread, Operating Position (center)	3310 mm	10'10"	3310 mm	10'10"	3310 mm	10'10"	
Stabilizer Spread, Operating Position (outside)	3770 mm	12'4"	3770 mm	12'4"	3770 mm	12'4"	
Stabilizer Spread, Transport Position	2322 mm	7'7"	2322 mm	7'7"	2322 mm	7'7"	
Bucket Dig Force	59 118 N	13,290 lbf	58 0287 N	13,103 lbf	58 287 N	13,103 lbf	
Stick Dig Force	32 378 N	7,279 lbf	32 421 N	7,289 lbf	23 796 N	5,350 lbf	

Dimensions and performance specifications shown are for machines equipped with 12.5/80-18 SGL front tires, 19.5L-24 IT525 rear tires, ROPS canopy, standard stick with 610 mm (24 in) standard duty bucket, 0.76 m^3 (1.00 yd³) loader bucket and standard equipment unless otherwise specified.

416F2 Specifications

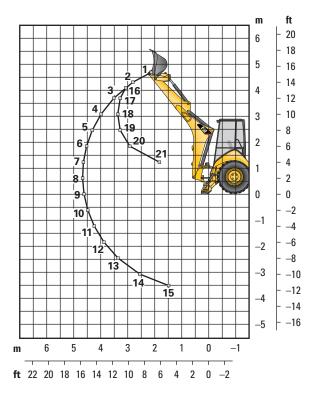
Backhoe Lift Capacity

Cat 416F2 Standard Stic	k	
Boom Lifting	kg	lb
	1 1296	2,851
	2 1410	3,101
	3 1419	3,123
1	4 1379	3,033
	5 1326	2,917
	6 1271	2,797
	7 1218	2,680
	8 1168	2,569
!	9 1121	2,466
1	1078	2,372
1	1 1039	2,286
1:	2 1006	2,213
1:	981	2,157
1	4 979	2,153
1	5 1073	2,361
Stick Lifting	kg	lb
1	6 1312	2,885
1	7 1849	4,068
1	B 2307	5,075
1:	9 2400	5,280
2	2790	6,137
2	5561	12,234



Cat 416F2 Extendible Stick – Retracted

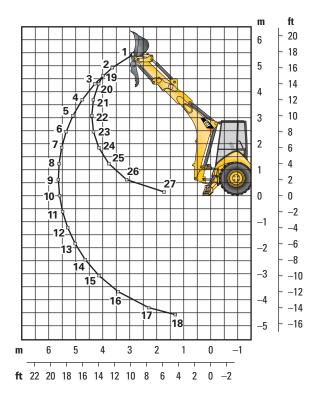
Boom Lifting		kg	lb
	1	1117	2,457
	2	1214	2,670
	3	1212	2,665
	4	1166	2,566
	5	1111	2,444
	6	1054	2,319
	7	999	2,197
	8	946	2,082
	9	897	1,974
	10	852	1,873
	11	809	1,780
	12	771	1,696
	13	738	1,623
	14	718	1,580
	15	767	1,687
Stick Lifting		kg	lb
	16	1169	2,572
	17	1694	3,726
	18	2107	4,634
	19	2183	4,802
	20	2533	5,573
	21	4983	10,963



Lift Capacities are over-end values. Machine equipped with 4WD, OROPS, 0.76 m³ (1.00 yd³) general purpose bucket and no counterweight. Extendible stick includes 460 kg (1,015 lb) counterweight.

Backhoe Lift Capacity

Cat 416F2 Extendible Stick	– Extended	
Boom Lifting	kg	lb
1	617	1,357
2	750	1,650
3	797	1,752
4	802	1,765
5	791	1,741
6	770	1,695
7	750	1,649
8	726	1,597
9	702	1,544
10	679	1,493
11	657	1,445
12	637	1,401
13	620	1,363
14	607	1,334
15	601	1,322
16	612	1,347
17	699	1,537
18	1030	2,267
Stick Lifting	kg	lb
19	552	1,214
20	735	1,617
21	987	2,171
22	1162	2,556
23	1307	2,876
24	1460	3,212
25	1679	3,694
26	2192	4,823
27	5301	11,662



Lift Capacities are over-end values. Machine equipped with 4WD, OROPS, 0.76 m³ (1.00 yd³) general purpose bucket and no counterweight. Extendible stick includes 460 kg (1,015 lb) counterweight.

416F2 Specifications

Counterweights

Minimum Counterweight Recommendations

Standard Stick							
Loader Bucket	Power Train	kg	lb				
GP	2WD	240	530				
GP	4WD	115	255				
MP	2WD/4WD	no counterweight					

Extendible Stick			
Loader Bucket	Power Train	kg	lb
GP	2WD/4WD	460	1,015
MP	2WD	240	530
MP	4WD	115	255

Backhoe Buckets

With weld on adapters and pin-on teeth

tandard l	Duty					
Wie	Width		Width Rated Capacity		We	No. of
mm	in	L	ft³	kg	lb	Teeth
305	12	80	2.8	111	245	3
457	18	120	4.2	122	268	4
610	24	180	6.2	141	291	5
762	30	230	8.1	157	345	5
914	36	290	10.2	176	388	6

eavy Dut	у						
Width		Width Rated Capacity		We	Weight		
mm	in	L	ft³	kg	lb	Teeth	
305	12	80	2.8	121	266	3	
406	16	110	3.9	128	282	3	
457	18	120	4.2	135	299	4	
610	24	180	6.2	151	333	5	
762	30	230	8.1	177	391	5	
914	36	290	10.2	201	443	6	

ation					
Width		Width Rated Capacity		We	No. of
in	L	ft³	kg	lb	Teeth
18	180	6.4	155	341	4
24	240	8.5	182	402	5
30	320	11.3	206	454	5
36	380	13.4	233	513	6
	in 18 24 30	in L 18 180 24 240 30 320	Ith Rated Capacity in L ft³ 18 180 6.4 24 240 8.5 30 320 11.3	Ith Rated Capacity We in L ft³ kg 18 180 6.4 155 24 240 8.5 182 30 320 11.3 206	Ith Rated Capacity Weight in L ft³ kg lb 18 180 6.4 155 341 24 240 8.5 182 402 30 320 11.3 206 454

Heavy Dut	y Rock						
Wie	Width		Width Rated Capacity		Weight		No. of
mm	in	L	ft³	kg	lb	Teeth	
305	12	70	2.5	127	279	3	
457	18	130	4.6	146	322	4	
610	24	200	7.0	174	381	5	
762	30	270	9.5	197	434	5	
914	36	330	11.7	224	493	6	

oral						
Wie	Width Rated Capacity		We	No. of		
mm	in	L	ft³	kg	lb	Teeth
305	12	60	2.1	134	295	4
457	18	100	3.5	155	341	6
610	24	140	4.9	182	402	8
762	30	190	6.7	210	463	10

Width		Rated Capacity		We	ight	No. of
mm	in	L	ft³	kg	lb	Teeth
305	12	96	3.4	113	249	3
406	16	123	4.3	131	288	3
457	18	139	4.9	139	307	4
610	24	207	7.3	168	370	5
762	30	275	9.7	194	428	5
914	36	345	12.2	224	494	6

Width		Rated Capacity		We	ight	No. of
mm	in	L	ft³	kg	lb	Teeth
305	12	96	4.6	113	287	3
406	16	123	5.6	131	327	3
457	18	139	6.5	139	346	4
610	24	207	9.6	168	414	5
762	30	275	12.9	194	475	5
914	36	345	16.2	224	543	6

Standard Equipment

Standard equipment may vary. Consult your Cat dealer for details.

- Air cleaner
- · Alarm, back-up
- · Alternator, 150 amp
- · Audible system fault alarm
- Backhoe controls, mechanical two lever
- Battery, maintenance-free, 880 CCA
- · Battery disconnect switch
- Battery remote jumpstart
- Boom transport lock
- · Brace, lift cylinder
- Brake, secondary parking
- Brakes, hydraulically boosted, oil disc, dual pedals, interlocking
- · Bucket level indicator
- · Canopy, ROPS/FOPS
- · Coat restraint
- Coolant/antifreeze, extended life
- Counterweight, bumper
- Dome light (cab only)
- Diagnostic port for engine
- · Differential lock, loader joystick
- · Drink holders, two
- Engine, Cat C4.4 ACERT (Direct Injection Turbocharged), meets U.S. EPA Tier 4
 Final emission standards, selective catalyst reduction, diesel oxidation catalyst (DOC)
- Engine enclosure, sound suppression removal panels
- · Face seals, O-ring
- · Fan, suction and guard
- Fast reversing shuttle, all gears
- · Fenders, rear
- Filters, spin-on: fuel, engine oil, transmission oil, water separator
- Filters, bowl and cartridge: hydraulic fluid
- Flashing hazards/signal lights
- Floor mat

- Fully hinged front grill for cooling package cleaning access
- Gauge cluster: coolant temperature, fuel level, torque converter temperature, DEF level
- Ground level fuel fill and DEF fill
- · High ambient cooling package
- Hood lock, inside cab
- Hydraulic hose, XTTM
- Hydraulic oil cooler
- Hydraulic oil level sight gauge
- Hydraulic valve, hydrostatic steering
- Hydraulic valves, loader 2 function
- Hydraulic valves, backhoe 4 function
- Hydraulics, load sensing with variable displacement piston pump
- Indicator lights: Eco mode active, water in fuel, remote dial throttle active, engine warning, warning lamp, emissions module malfunction, AESC active, low battery/ charging system warning, high hydraulic oil temperature; LCD warnings: engine oil pressure, machine locked (if equipped), service due, air filter blocked, high coolant temperature, auto idle shutdown, high torque converter temperature, hydraulic filter bypass
- Instrument panel lights
- Key start/stop system
- LCD screen: engine speed, hour meter, gear/direction, battery voltage, hydraulic oil temperature, torque converter temperature, coolant temperature, trip totals (fuel and hours), lifetime totals (fuel and hours), operator settings (units, brightness, programmable hoe auxiliary flow), service mode diagnostics, oil life reset, DPF force regeneration, maintenance intervals, ECM/system info

- Lights, working (2 front, 2 rear)
- Loader, self-leveling, return-to-dig and transmission disconnect switch
- Loader, single tilt
- Mechanical two lever controls
- · Mirror, rearview
- Open circuit breather
- Power receptacle, 12 volt, 2 internal, 1 external
- Power steering, hydrostatic
- Seat belt, retractable, 51 mm (2 in)
- · Socket, two roof
- · Stabilizer shoes, street
- · Steering knob
- Seat, air suspension, fabric or vinyl cover, with armrest
- Starting system, glow plugs
- · Steering, hydrostatic
- Storage compartment, lockable
- · Storage tray
- Stop and tail lights
- Swing transport lock
- Tilt steering column
- · Tires
- Toolbox, external, lockable
- Torque converter
- Throttle, hand and foot, electronic
- Transmission, four speed, syncromesh
- · Transmission neutralizer switch
- Transport tie-downs
- Two Wheel Drive
- Vandalism locks
- Warning horn, electric

416F2 Optional Equipment

Optional Equipment

Optional equipment may vary. Consult your Cat dealer for details.

- Backhoe controls, pilot joysticks
- Battery, additional, 880 CCA
- · Cab, standard
- Cold weather fuel (-30° C/-22° F)
- Cold weather package, including additional battery, engine block heater, radiator antifreeze (–50° C/–58° F), cold weather fuel (–30° C/–22° F) and mounting for an ether bottle
- Counterweights, 115 kg (255 lb), 240 kg (530 lb) or 460 kg (1,015 lb)
- Fenders, front with integral steps
- Four Wheel Drive
- Guard, boom protection plate

- Guard, stabilizer, rock
- Hydraulic valves, loader (3rd valve for GP, MP or Quick Coupler)
- Hydraulic valves, backhoe (5th and 6th function)
- · Hydraulic lines, combined function auxiliary
- Product Link, satellite, PL631E
- Product Link, cellular, PL641I
- Quick Coupler, hydraulic, dual lock
- · Quick Coupler, manual, dual lock
- Quick Coupler, pin lock
- Radio and CD player
- · Radio and CD player, Bluetooth
- Ride Control

- Rotating beacon, magnetic mount
- Seat belt, 75 mm (3 in)
- · Security system keypad
- · Stabilizer pads, grouser type
- Stabilizer pads, reversible
- Stick, extendible
- Storage box
- Vandalism protection, gauge cover
- Work Tool Attachments such as buckets, forks, material handling arms, augers, hammers, brooms, cold planers and vibratory plate compactors. See your Cat dealer for more information.

Notes

For more complete information on Cat products, dealer services, and industry solutions, visit us on the web at **www.cat.com**

© 2015 Caterpillar

© 2015 Caterpillar All rights reserved

Materials and specifications are subject to change without notice. Featured machines in photos may include additional equipment. See your Cat dealer for available options.

CAT, CATERPILLAR, SAFETY.CAT.COM, their respective logos, "Caterpillar Yellow" and the "Power Edge" trade dress, as well as corporate and product identity used herein, are trademarks of Caterpillar and may not be used without permission.

AEHQ7458 (06-2015) (NACD)

