

Cat[®] TH408D

AG HANDLER TELEHANDLER

FEATURES:

- Engine Options Choose the right engine for you three fuel efficient Cat[®] engines are available to suit a wide range of applications.
- Frame, Boom and Linkage Designed for durability. Easy to access greasing points mean a long, trouble free life for the machine. A Z-bar linkage with 152 degrees of coupler rotation delivers powerful breakout forces and fast cycle times.
- Powerful Hydraulics A variable displacement piston pump matched to a high performance flow sharing valve makes multi functioning easy. The load sensing system means excellent fuel economy, as the pump only works when required.
- **Cab** The cab is designed with the operator in mind with a multi function joystick and a comfortable working environment. The unique "Operator Preferences" feature allows the machine to be tuned to suit individual operators. Options include a heated air suspension seat, large display screen with pre-loaded load charts, rearview camera, reversing sensors and air conditioning.

Specifications

Engine

	Standard	Option 1	Option 2
Model*	Cat C3.4B	Cat C4.4 ACERT™	Cat C4.4 ACERT
Gross power	83 kW	92.6 kW	106 kW
	(111 hp)	(124 hp)	(142 hp)
Max torque	460 N⋅m	530 N⋅m	560 N·m
	(339 lbf-ft)	(391 lbf-ft)	(413 lbf-ft)

*Meets U.S. EPA Tier 4 Final emission standards.

Weights

Operating Weight with	Carriage and Forks*	8526 kg	18,797 lb

*Represents machine configuration of 106 kW (142 hp) engine on standard 15.5/80-24 16 ply tires.

Operating Specifications

Rated Load Capacity	3992 kg	8,800 lb
Maximum Lift Height	7.6 m	24.9 ft
Capacity at Maximum Lift Height	1814 kg	4,000 lb
Maximum Forward Reach	4.3 m	14.1 ft
Capacity at Maximum Forward Reach	1395 kg	3,075 lb
Outside Turning Radius over Tires	3.85 m	12.6 ft
Outside Turning Radius over Forks	4.53 m	14.8 ft

Service Refill Capacities

Fuel Tank	148 L	40 gal
Diesel Exhaust Fluid	19 L	5.0 gal
Hydraulic Tank	120 L	31.7 gal

Service Brakes		Boost assisted oil immersed multi disc on both axles	
Parking Brake	Mechanical	Mechanically actuated on front axles	
Transmission*			
Туре	Cat PG124 6 power shift	speed	
Forward			
1	5.8 km/h	3.6 mph	
2	8.6 km/h	5.3 mph	
3	11.3 km/h	7.0 mph	
4	16.7 km/h	10.4 mph	
5	25.4 km/h	15.8 mph	
6	40.0 km/h	24.9 mph	
Reverse			
1	5.8 km/h	3.6 mph	
2	11.3 km/h	7.0 mph	
3	25.4 km/h	15.8 mph	

*Travel speed is subject to machine configuration.

Electrical

Battery	1 × 12V 1,000 CCA Battery
Alternator Output	12V/150A



TH408D Ag Handler Telehandler

Hydraulic System

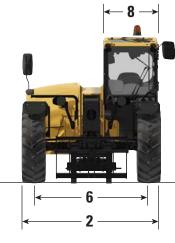
nyulaune System		
System Type	Load Sensin	g, Closed Center
Pump Type	Variable Flow, Axial Piston	
Maximum Pump Capacity	140 L/min	36.9 gal/min
System Pressure	260 bar	3,770 psi
Auxiliary Hydraulic Pressure	245 bar	3,553 psi
Auxiliary Hydraulic Flow		
Boom Head – Intermittent	95 L/min	25 gal/min
Boom Head – Continuous	95 L/min	25 gal/min
Machine Rear	80 L/min	21 gal/min
Boom Performance		
Boom Up	7.2 sec	
Boom Down	5.5 sec	
Tele Out	6 sec	
Tele In	5.3 sec	
Crowd Forward (Dump)	3.5 sec	
Crowd Backward	2.9 sec	
Combined		
Up and Out	10.7 sec	
Down and In	8.7 sec	
Axles		

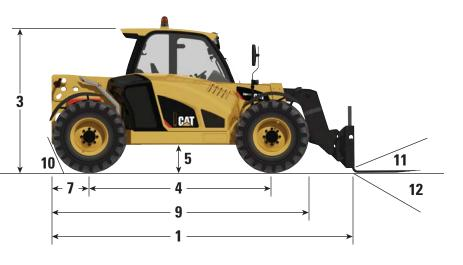
Front Axle

Rear Axle

High bias, planetary reduction hubs with limited slip differential Open differential with planetary reduction hubs

Standard	Mitas 15.5/80-24 16 ply		
Options	Michelin 15.5 R25 XHA		
		60/70 R24 XMCL	
		00/70 R24 XMCL	
		40/80 24 Power CL	
		00/80 24 Power CL 60/70 R24 Bibload	
	Firestone D		
	13 × 24 Sol		
Performance			
Drawbar Pull			
83 kW/111 hp Engine	92 kN	20,682 lbf	
92.6 kW/124 hp Engine	88 kN	19,783 lbf	
106 kW/142 hp Engine	97 kN	21,806 lbf	
Boom Breakout Force	46 kN	10,341 lbf	
Bucket Breakout Force	72 kN	16,186 lbf	
Quick Coupler Rotation	152°		
Noise Levels			
In Cab	74 dB(A)		
External	106 dB(A)		
Towable Mass			
Hydraulically Braked	12 000 kg	26,455 lb	





Dimensions (All dimensions are approximate.)

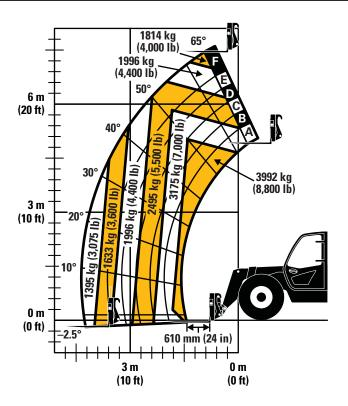
*Add 200 mm (7.9 in) for beacon. Add 40 mm (1.6 in) for top guard.

1 Overall Length to Front of Carriage	5300 mm	17.4 ft
2 Overall Width (standard tires)	2382 mm	7.8 ft
3 Overall Height (standard tires)*	2475 mm	8.1 ft
4 Wheelbase	3165 mm	10.3 ft
5 Ground Clearance	430 mm	1.4 ft
6 Track	1988 mm	6.5 ft

7 Overhang	1000 mm	3.3 ft
8 Cab Width	900 mm	3.0 ft
9 Machine Length	5260 mm	17.3 ft
10 Departure Angle	60°	
11 Maximum Fork Crowd Angle	24°	
12 Maximum Fork Dump Angle	128°	

TH408D Ag Handler Telehandler

Load Chart and Dimensions



IMPORTANT

Rated lift capacities shown are with machine equipped with carriage and pallet forks. The machine must be level on a firm surface with undamaged, properly inflated tires. Machine specifications and stability are based on rated lift capacities at specific boom angles and boom lengths. (If specifications are critical, the proposed application should be discussed with your dealer.) DO NOT exceed rated lift capacity loads, as unstable and dangerous machine conditions will result.

DO NOT tip the machine forward to determine the allowable load.

Use only approved attachments with proper material handler model/attachment load capacity charts displayed in the operator's cab. OSHA requires all rough terrain forklift operators be trained according to OSHA 29 CFR 1910.178 (1). Due to continuous product improvements, machine specifications and/or equipment changes may be made without prior notification. This machine meets or exceeds ANSI/ITSDF B56.6-2016 as originally manufactured for intended applications. Standard and Optional Equipment (Standard and Optional equipment may vary. Consult your Cat dealer for details.)

	Standard	
Cab ROPS and FOPS		
Reversing Camera	_	✓
Reversing Sensors		\checkmark
Large Electronic Display Screen		\checkmark
Sunscreen	\checkmark	
Mechanical Suspension Seat with Seat Belt	\checkmark	
Air Suspension Seat with Seat Belt		\checkmark
Heated Air Suspension Seat with Seat Belt		\checkmark
Roof Wiper	\checkmark	
Screen Guard		\checkmark
Roof Guard		\checkmark
Heater/De-mister	\checkmark	
Air Conditioning		\checkmark
Engine Speed Set	\checkmark	
Multi Function Joystick Controller with FNR	\checkmark	
Column Mounted FNR Lever		\checkmark
Front and Rear Windscreen Wipers	\checkmark	
Mechanical Parking Brake	\checkmark	
SAHR Parking Brake	_	\checkmark
Electrical		
1 × 12V 1,000 CCA Battery	\checkmark	
2 × 12V 815 CCA Batteries		\checkmark
Block Heater 110 Volt		\checkmark
Work Lights, 4 × Cab Mounted (2 front, 2 rear) 2 × Boom Mounted		\checkmark
Product Link [™] Ready, Version 641		\checkmark
Seven (7) Pin Trailer Service		\checkmark
Reverse Alarm	\checkmark	
Rotating Beacon		\checkmark
Other Equipment		
Boom Brushes	\checkmark	
Ride Control with Boom Float		\checkmark
Single Auxiliary Service to Boom Head	\checkmark	
2 nd Auxiliary Service to Boom Head	_	\checkmark
Auxiliary Service to Rear	—	\checkmark
Rear Hitch Mirror, Flat	—	\checkmark
Rear Hitch Mirror, Convex		\checkmark
Tool Box	_	✓

	Standard	Optional
Tires		
Mitas 15.5/80-24 16 ply	\checkmark	
Michelin 460/70 R24 XMCL	_	\checkmark
Michelin 500/70 R24 XMCL	—	\checkmark
Michelin 400/80 24 Power CL	—	\checkmark
Michelin 440/80 24 Power CL	_	\checkmark
Michelin 460/70 R24 Bibload	_	\checkmark
Michelin 15.5 R25 XHA		\checkmark
Firestone Duraforce	_	\checkmark
13×24 Solid Tires	_	\checkmark
Tow Hitches		
Retrieval Hitch	_	✓
Hydraulic Pick Up Hitch	_	\checkmark
EEC Manual Hitch	—	\checkmark
EEC Automatic Hitch	_	\checkmark
EEC Automatic Hitch with Piton	_	\checkmark
Trailer Braking Valve		\checkmark
Quick Couplers		
Manual Cat "IT" Interface	\checkmark	
Hydraulic Cat "IT" Interface	—	\checkmark
Work Tools		
Floating Fork Carriage	_	\checkmark
ISO Class 3 Fixed Fork Carriage	—	\checkmark
Side Shift Carriage	—	\checkmark
1 m ³ (1.3 yd ³) General Purpose Bucket	—	\checkmark
1.5 m ³ (1.95 yd ³) Rehandling Bucket	_	\checkmark
1.0 m ³ (1.3 yd ³) Multi Purpose Bucket	—	\checkmark
2.0 m ³ (2.6 yd ³) Grain Bucket	—	\checkmark
2.5 m ³ (3.25 yd ³) Grain Bucket	_	\checkmark
3.0 m ³ (3.9 yd ³) Grain Bucket		\checkmark
1225 mm (48 in) Bale Fork	_	\checkmark
Grapple Bucket		✓
Muck Fork and Grapple		✓
Bale Handler		✓
Sweeper Collector		√

For more complete information on Cat products, dealer services, and industry solutions, visit us on the web at www.cat.com

© 2017 Caterpillar All rights reserved

Materials and specifications are subject to change without notice. Featured machines in photos may include additional equipment. See your Cat dealer for available options.

CAT, CATERPILLAR, SAFETY.CAT.COM, their respective logos, "Caterpillar Yellow" and the "Power Edge" trade dress, as well as corporate and product identity used herein, are trademarks of Caterpillar and may not be used without permission.

AEH07999 (04-2017) (Americas North)

