

# Cat® **TL1055C**

**Telehandler** 

## **Specifications**

Engine		
Model	Cat® C4.4 ACERT™ Tier 4 Interim	
Gross Power (Basic)	106 kW	142.1 hp
Weight		
Operating Weight	15 495 kg	34,160 lb
<b>Operating Specifications</b>		
Rated Load Capacity	4536 kg	10,000 lb
Maximum Lift Height	16.8 m	55.1 ft
Maximum Forward Reach	13 m	42.7 ft
Frame Leveling	10°	
Top Travel Speed	32.8 kph	20.4 mph
Capacity at Max Height (o/r Up)	_	_
Capacity at Max Height (o/r Down)	2268 kg	5,000 lb
Capacity at Max Reach (o/r Up)	<del>_</del>	<del>_</del>
Capacity at Max Reach (o/r Down)	1134 kg	2,500 lb
Turning Radius over Tires	4.3 m	14.1 ft
Drawbar Pull (Loaded)	106.8 KN	24,000 lb
Hydraulic System		
Variable displacement load sensing	axial piston pump	)
System Operating Pressure	252 bar	3,650 psi
Auxiliary Hydraulic Pressure	207 bar	3,000 psi
Auxiliary Hydraulic Flow at Boom Head	57 L/min	15 gal/min
<ul> <li>Auxiliary Hydraulic Circuit used for with cylinders or other hydraulic c controls, and hydraulic lines.</li> </ul>		

#### **Service Refill Capacities**

-		
Fuel Tank	144 L	38 gal
Hydraulic System	238 L	63 gal
Tires		
Standard	400/75-28 Duraforce MT	
Optional	14.00 x 24 Foam Filled 400/75-28 Foam Filled 14.00 x 24 12 PR	
<b>Transmission Speeds</b>		

Forward	4 speed
Reverse	3 speed

#### **Boom Performance**

Boom Up	13.8 Seconds
Boom Down	13.7 Seconds
Tele In	14.8 Seconds
Tele Out	17.4 Seconds

#### **Axles**

- Trunnion mounted planetary 55 degree steer axles.
- Integral steer cylinder.
- High bias limited slip differential on front axle.

#### **Brakes**

- Service Brakes are inboard wet disc brakes on front and rear axles.
- Parking Brakes are mechanical on front axle. Light on dash indicates when brake is on.

#### **Work Tools**

Hydraulic	Includes	Includes
IT Coupler	Auxiliary Electrics	Auxiliary Electrics
Pallet Forks	(2) 1525 mm, 60 mm x 150 mm	(2) 60 in, 2. 36 in x 6 in
	(2) 1220 mm, 60 mm x 100 mm	(2) 48 in, 2.36 in x 4 in
Lumber Forks	(2) 1525 mm, 45 mm x 180 mm	(2) 60 in, 1.75 in x 7 in
	(2) 1829 mm, 50 mm x 150 mm	(2) 72 in, 2 in x 6 in
Cubing Forks	(2) 1220 mm, 50 mm x 50 mm	(2) 48 in, 2 in x 2 in
Carriages:		
Standard Tilt	1270 mm	50 in
Wide Tilt	1829 mm	72 in
Side Shift	1220 mm	48 in
Standard Rotate	1270 mm	50 in
Wide Rotate	1829 mm	72 in
Swing	100°, 1829 mm, 4536 kg Capacity, 2268 kg Swung	100°, 72 in, 10,000 lb Capacity, 5,000 lb Swung
Dual Fork		
Positioning	1270 mm	50 in




### TL1055C Telehandler

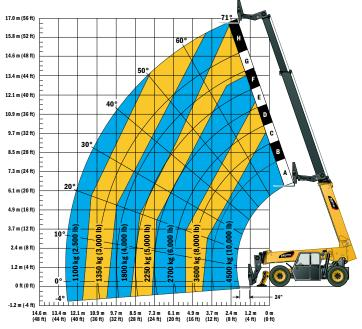
#### **Dimensions**

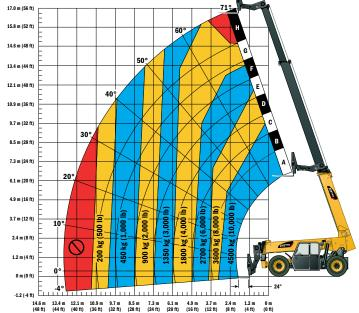
All dimensions are approximate.





#### **Load Chart and Dimensions**





#### **IMPORTANT**

Rated lift capacities shown are with machine equipped with carriage and pallet forks. The machine must be level on a firm surface with undamaged, properly inflated tires. Machine specifications and stability are based on rated lift capacities at specific boom angles and boom lengths. (If specifications are critical, the proposed application should be discussed with your dealer.)

DO NOT exceed rated lift capacity loads, as unstable and dangerous machine conditions will result.

DO NOT tip the machine forward to determine the allowable load.

Use only approved attachments with proper material handler model/attachment load capacity charts displayed in the

operator's cab. OSHA requires all rough terrain forklift operators be trained according to OSHA 29 CFR 1910.178 (1).

Due to continuous product improvements, machine specifications and/or equipment changes may be made without prior notification. This machine meets or exceeds ANSI/ITSDF B56.6-2005 as originally manufactured for intended applications.

For more complete information on Cat products, dealer services, and industry solutions, visit us on the web at www.cat.com

AEHQ6648-00 (01-2012)

© 2012 Caterpillar All rights reserved Printed in U.S.A.

Materials and specifications are subject to change without notice. Featured machines in photos may include additional equipment. See your Cat dealer for available options.

